#### The Bugs Framework (BF) – Your Best Friend?

Irena Bojanova

National Institute of Standards and Technology (NIST)



NIST SATE VI, September 19, 2019

https://samate.nist.gov/BF/

NGT National Institute of Standards and Technology • U.S. Department of Commerce

### Know Your Weaknesses

- They Know Your Weaknesses Do You?
- Knowing what makes your software systems vulnerable to attacks is critical,
  - → as software vulnerabilities hurt: security reliability, and availability of the system as a whole
- Software should be free of known weaknesses (bugs)

### **Objective and Need**

- **Objective:** Develop a complete, orthogonal, attributes based classification of software bugs that would improve dramatically on:
  - the current CWE definitions (vocabulary) used for defining software weaknesses, and
  - how vulnerability classes are described for modern software development.

#### Need:

- ✓ CWE is a repository of known (reported) weaknesses in the form of a nomenclature (numbered items) that has overlaps and gaps in coverage.
- $\checkmark$  Current CWEs definitions are often *inaccurate*, *imprecise* or *ambiguous*, which makes it difficult to measure, express, and explain applicability of different software quality assurance techniques or approaches for software security.
- ✓ Other existing classifications and guides also have their own problems related to coverage, accuracy and precision.
- Gap: Software security issues are often described incorrectly, and defined inaccurately,  $\rightarrow$  which tremendously impacts on how threats, attacks, patches, and exposures are communicated.

#### **Resent External Presentations**

Visibility + Seeking Collaboration → Presentations To:
 NITRD SPSQ IWG - July 11, 2019:
 NSF, NASA, BLS, NIST, NOAA, NRL

NITRD CSIA IWG – August 22, 2019: → DISA, DHS, NSF, NRC, DARPA, NRL, ONR, OSD, DOE, DOD HPCMP, AFRL, NCO



Cyber Security and Information Assurance (CSIA) Interagency Working Group (IWG)

NITRD -> NITRD GROUPS -> SPSQ IWG

Software Productivity, Sustainability, and Quality (SPSQ) Interagency Working Group (IWG)

### Outline

- 1. The Bugs Framework (BF)
- 2. Existing Repositories of Bugs, Vulnerabilities, and Attacks
- 3. Problems with Current Bug Descriptions
- 4. Need for Structured, Precise, Orthogonal Approach
- 5. Developed BF Classes

#### The Bugs Framework (BF)

# The Bugs Framework (BF)

# The Bugs Framework (BF) is a precise descriptive language for software bugs

- → allows to more accurately and precisely define software bugs and/or vulnerabilities.
- ← Factoring and restructuring of information in CWEs, SFPs, and STs, and classifications from NSA CAS, IDA SOAR, SEI-CERT, and more.

### **BF** Taxonomy

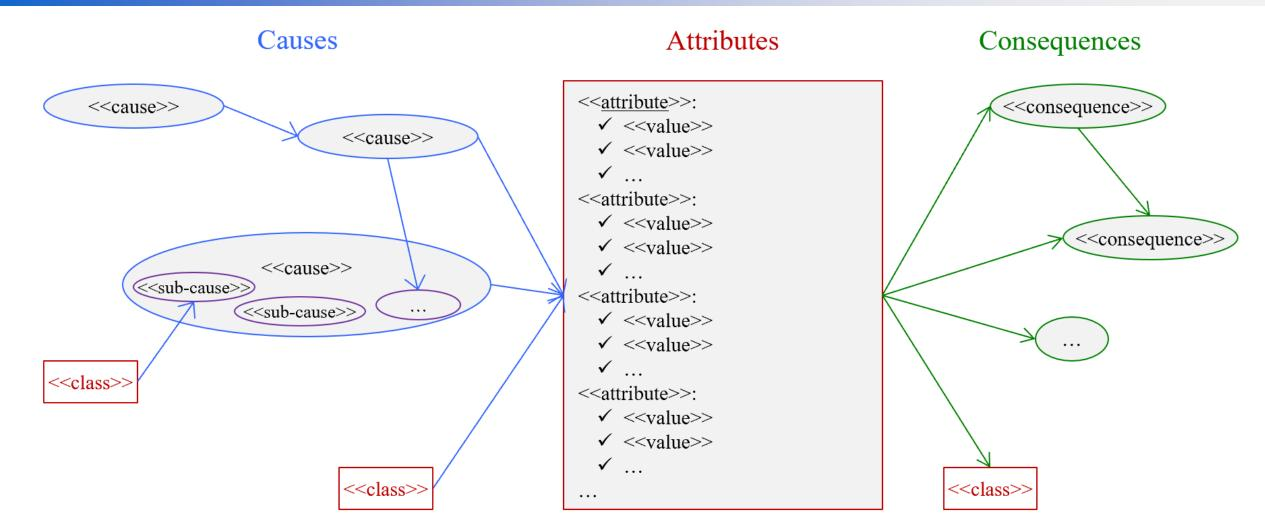
BF is a set of bug classes. Each BF class:

- Has an accurate and precise definition and
- Comprises:
  - ✓ Level (high or low) identifies the fault as language-related or semantic.
  - ✓ Attributes
  - ✓ Causes
  - ✓ Consequences
  - ✓ Sites

- identify the software fault.
- bring about the fault.
- to which the fault could lead.
  - locations in code where the fault might occur.
- Sites are identifiable mainly for low level classes
- $\rightarrow$  BF uses precise definitions and terminology.

- BF is *descriptive*, not *prescriptive*.
  - $\checkmark\,$  It explains what happens.
  - ✓ There's not enough detail to usefully predict the result.
- BF is language independent.

### **BF Class Graph**



At least one attribute (<u>underlined</u>) identifies the software fault.
Causes and consequences are directed graphs.

#### **Quick Examples of BF Classes:**

- Buffer Overflow (BOF)
- Information Exposure (IEX)

#### Buffer Overflow (BOF)

# **BF: Buffer Overflow (BOF)**

• Our Definition:

The software accesses through an array a memory location that is outside the boundaries of that array.

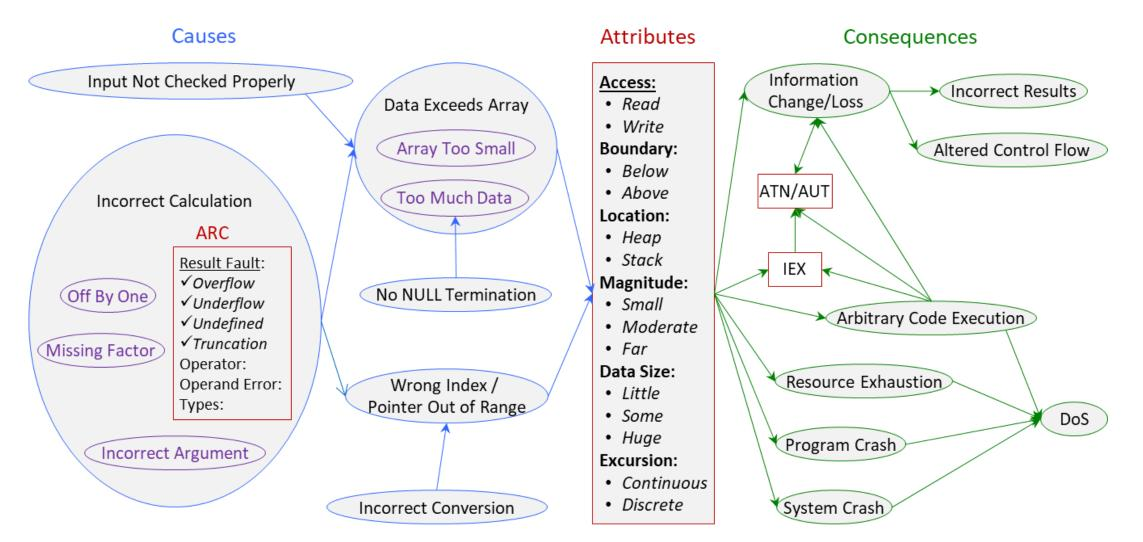
→ Clearer than CWE-119: Improper Restriction of Operations within the Bounds of a Memory Buffer: "The software performs operations on a memory buffer, but it can read from or write to a memory location that is outside of the intended boundary of the buffer."

- $\checkmark$  clarifies that access is through the same buffer to which the intended boundary pertains.
- ✓ accurately, precisely, and concisely describes violation of memory safety.

#### **Related CWEs, SFP and ST**:

- CWEs are <u>119</u>, <u>120</u>, <u>121</u>, <u>122</u>, <u>123</u>, <u>124</u>, <u>125</u>, <u>126</u>, <u>127</u>, <u>786</u>, <u>787</u>, <u>788</u>, <u>805</u>, <u>806</u>, <u>823</u>.
- SFP cluster is SFP8 Faulty Buffer Access under Primary Cluster: Memory Access.
- ST is the <u>Buffer Overflow Semantic Template</u>.

#### **BOF: Causes, Attributes, and Consequences**



# BOF: Example – CVE-2014-0160 (Heartbleed)

<u>CVE-2014-0160 (Heartbleed)</u> description using BOF taxonomy:

Cause: Input Not Checked Properly leads to Data Exceeds Array (specifically, Too Much Data) Attributes: <u>Access</u>: Read Boundary: Above Location: Heap Data Size: Huge Excursion: Continuous Consequence: IEX (if not had been cleared)

See: https://samate.nist.gov/BF/Examples/BOF.html

# **BF Descriptions of BOF** Related CWEs

CWE		BF Class							
ID	Name	BOF Cause(s)	BOF Attributes						BOF
			<u>Access</u>	Boundary	Location	Magnitude	Data Size	Excursion	Consequences
<u>119</u>	Improper Restriction of Operations within the Bounds of a Memory Buffer	Wrong Index/ Pointer Out of Range	any	any	any	any	any	any	any
<u>120</u>	Buffer Copy without Checking Size of Input ('Classic Buffer Overflow')	Array Too Small	<u>Write</u>	Above	any	any	any	Continuous	any
<u>121</u>	Stack-based Buffer Overflow	any <u>BOF</u> cause	<u>Write</u>	any	Stack	any	any	any	any
<u>122</u>	Heap-based Buffer Overflow	any <b>BOF</b> cause	<u>Write</u>	any	Неар	any	any	any	any
<u>123</u>	Write-what-where Condition	any <b>BOF</b> cause	<u>Write</u>	any	any	any	any	Discrete	any
<u>124</u>	Buffer Underwrite ('Buffer Underflow')	Wrong Index/ Pointer Out of Range	<u>Write</u>	Below	any	any	any	any	any
<u>125</u>	Out-of-bounds Read	$\underline{PAR}$ leads to Pointer Out of Range	<u>Read</u>	any	any	any	any	any	IEX
<u>126</u>	Buffer Over-read	any <u>BOF</u> cause	<u>Read</u>	Above	any	any	any	any	IEX
<u>127</u>	Buffer Under-read	Wrong Index/ Pointer Out of Range	<u>Read</u>	Below	any	any	any	any	IEX
<u>786</u>	Access of Memory Location Before Start of Buffer	Wrong Index/ Pointer Out of Range	any	Below	any	any	any	any	any
<u>787</u>	Out-of-bounds Write	any <u>BOF</u> cause	<u>Write</u>	any	any	any	any	any	any
<u>788</u>	Access of Memory Location After End of Buffer	Wrong Index/ Pointer Out of Range	any	Above	any	any	any	any	any
<u>805</u>	Buffer Access with Incorrect Length Value	Data Exceeds Array	any	Above	any	any	any	Continuous	any
806	Buffer Access Using Size of Source Buffer	Too Much Data (source size used)	any	any	any	any	any	Continuous	any
<u>823</u>	Use of Out-of-range Pointer Offset	Incorrect Calculation leads to <u>PAR</u> leads to Pointer Out of Range	any	any	any	any	any	Discrete	any

#### BOF – # of Possible Weaknesses

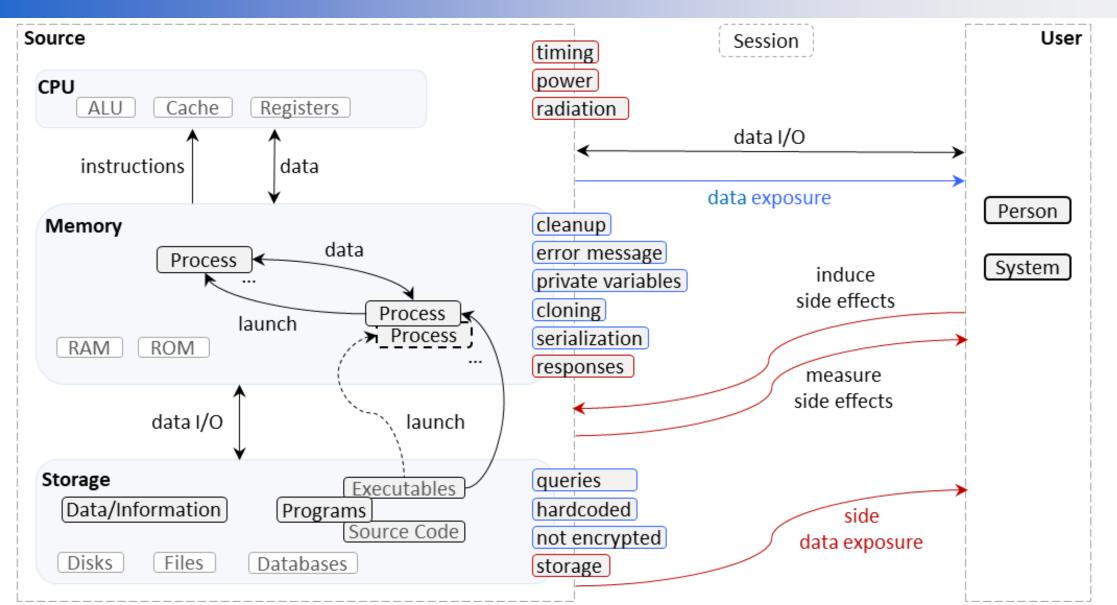
- Direct Causes: (2)
- Attributes: (2, 2, 2, 3, 3, 2)
- Direct Consequences: (6)
- Using only the attributes Access, Boundary, Location: 8 (=2x2x2)
- Using all the attributes: 144 (=2x2x2x3x3x2)
   Using all the attributes, the 3 direct causes, and 6 consequences, without constraints: Total 2592 (= 3x(2x2x2x3x3x2)x6)
- Using all the attributes, the 3 direct causes (Array Too Small, Too Much Data, and Wrong Index / Pointer Out of Range), and the 6 direct consequences, with constraints: assuming that if the Cause is Array Too Small or Too Much Data then Boundary=Above and Excursion=Continuous. Total 1296 (=864+432)

Details:

- 864 (=6x144) (the cases in which cause = Wrong Index / Pointer Out of Range)
- 432 (=2x(2x1x2x3x3x1)x6) (the cases in which cause = Array Too Small or Too Much Data)

#### Information Exposure (IEX)

#### **BF: Information Exposure Model**



19

# **BF: Information Exposure (IEX)**

 Our Definition: Information is leaked through <u>legitimate</u> or <u>side</u> <u>channels</u>.

Note that leakage to an entity that should not have information is included, not just leakage that is a security concern.

IEX is related to: BOF, INJ, CIF, ENC, VRF, KMN, TRN, PRN.

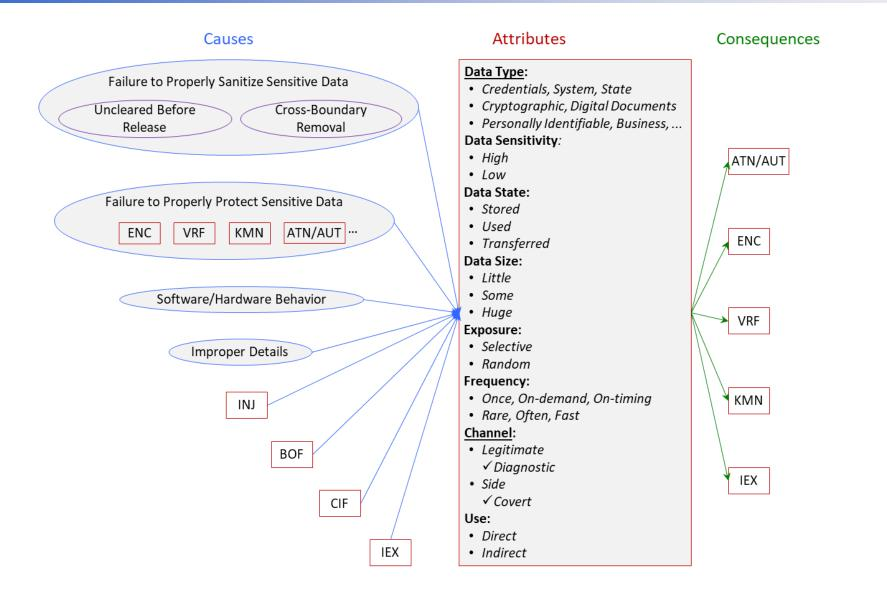
#### **Related CWEs and SFPs:**

CWEs related to IEX are: 8, 11, 13, 200, 201, 202, 203, 204, 205, 206, 207, 208, 209, 210, 211, 212, 213, 214, 215, 226, 244, 260, 359, 377, 385, 402, 403, 433, 488, 492, 495, 497, 498, 499, 524, 514, 515, 525, 527, 528, 529, 530, 532, 535, 536, 537, 538, 539, 540, 541, 546, 548, 550, 552, 555, 598, 612, 615, 642, 651, 668.

There are many related CWEs, because information exposure can be the consequence of many weaknesses.

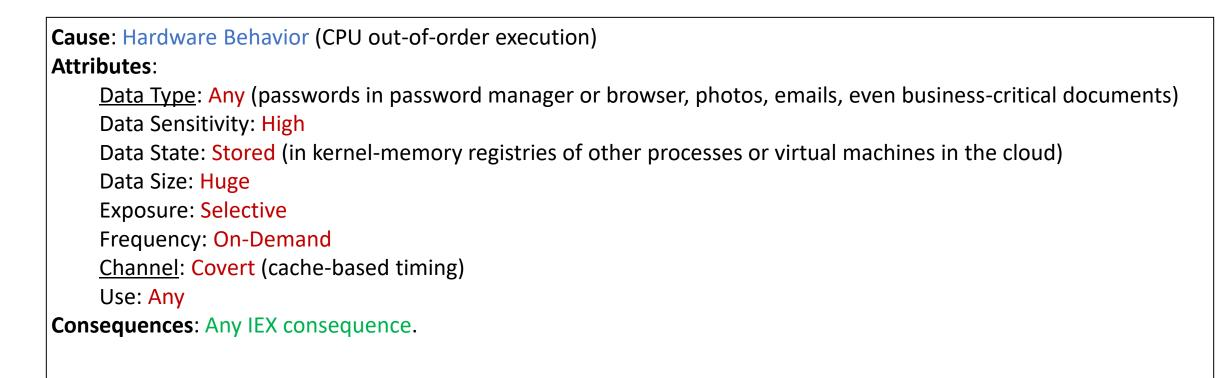
• The only related SFP cluster is SFP Primary Cluster: Information Leak.

#### **IEX: Causes, Attributes, and Consequences**



# IEX: Example – CVE-2017-5754 (Meltdown)

CVE-2017-5754 description using IEX taxonomy:



See: https://samate.nist.gov/BF/Examples/IEX.html



# **BF Methodology**

(Guidelines for developing and evaluation of BF classes)

BF – complete orthogonal, attributes based classification of software bugs.

#### **BF Class Definition:**

- Concise, unambiguous description of the fault(s).
- Format: "the software does << this and that wrong>>".

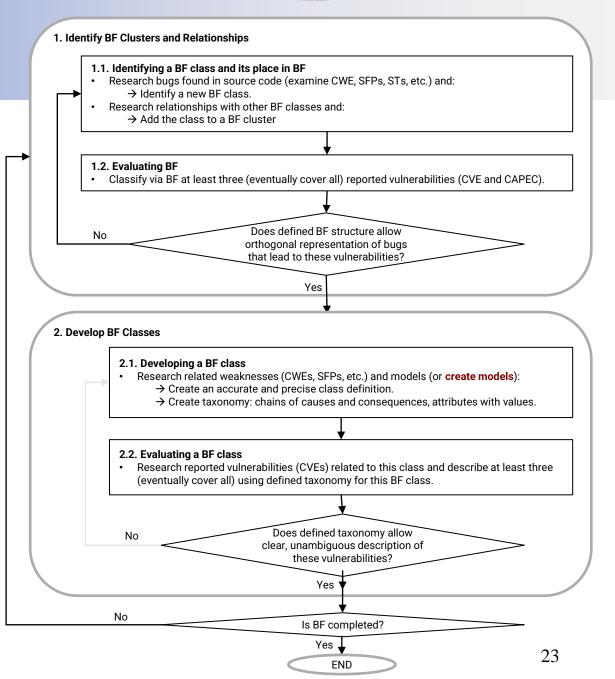
#### BF Class Taxonomy:

- Causes
  - ✓ What leads to the fault?
- Consequences (descriptive, not prescriptive)
  - ✓ What the fault leads to?
- Attributes
  - ✓ Focus on the failure attributes of this class.
  - ✓ What parts of the system are involved in the fault?
  - ✓ What are the details of the fault?
    - What assumptions are violated? What parts of the definition are affected?
    - What doesn't happen that is supposed to? What happens that is not supposed to? What exactly goes faulty (what data or resource)? How does it happen?

#### BF Description of a Vulnerability:

Format: <<cause>> [(specifically <<sub-cause>>)] {leads to <<cause>> [(specifically <<sub-cause>>)]} [that] allows <<bug-description-via-attributes>>, which may be exploited for <<consequence>>{, leading to <<consequence>>}

[] - "zero or one"; {} - "zero or more"



#### Let's Step Back for a Moment

→ Existing Repositories of Bugs, Vulnerabilities, and Attacks

→ Problems?

# **Repositories of Bugs**, Vulnerabilities, and Attacks

- Common Weakness Enumeration (CWE)
- Software Fault Patterns (SFP)
- Semantic Templates (ST)
- NSA Center for Assured Software (CAS) Weakness Classes
- Software State-of-the-Art Resources (SOAR) Matrix
- Software Engineering Institute (SEI), Carnegie Mellon University, CERT C Coding Standard
- Common Vulnerabilities and Exposures (CVE)
- Open Web Application Security Project (OWASP): Vulnerability
- Common Attack Pattern Enumeration and Classification (CAPEC)

 $\rightarrow$  Let's take a look at them...

# **Common Weakness Enumeration (CWE)**

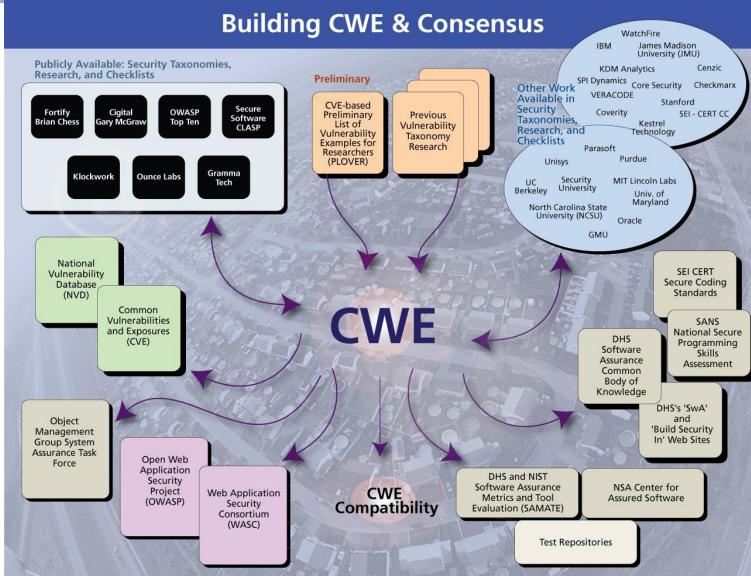
CWE is a "dictionary" of **observed** bugs or flaws in software.

More than 600 distinct classes, e.g.,

- ✓ Buffer overflow
- Directory traversal
- OS injection
- Race condition
- ✓ Cross-site scripting
- ✓ Hard-coded password
- ✓ Insecure random numbers.

CWE is a community effort.





### Use of CWE

CWE – for use by those who:

- Create software
- Analyze software for security flaws
- Provide tools & services for finding & defending against security flaws in software.

#### CWE Compatibility and Effectiveness Program:

- 1. CWE Searchable 4. CWE Documentation
- 2. CWE Output 5. CWE Coverage
- 3. Mapping Accuracy 6. CWE Test Results

Designations for products or services:

- ✓ CWE Compatible meet 1) to 4)
- ✓ CWE Effective meet all 1) to 6)

Static analysis tools:

- encouraged to map their reports to corresponding CWEs,
- so that the results from different tools could have a standard baseline to be matched and compared.

# Software Fault Patterns (SFP)

- Software Fault Patterns (SFP) is a generalized description of an identifiable family of *computations* that are:
  - $\checkmark\,$  Described as patterns with an invariant core and variant parts
  - ✓ Aligned with injury
  - $\checkmark\,$  Aligned with operational views and risk through events
  - ✓ Fully identifiable in code (discernable)
  - ✓ Aligned with CWE
  - ✓ With formally defined characteristics.

→ See the clusters in Table 2 here: DoD Software Fault Patterns (go to p.26)

### Software Fault Patterns (SFP)

- Software Fault Patterns (SFP): Classify, Identify patterns, Test cases generator.
- SFP are a clustering of CWEs into related weakness categories.
- Each cluster is factored into formally defined attributes, with:
  - ✓ Sites ("footholds")
  - ✓ Conditions
  - ✓ Properties
  - ✓ Sources
  - ✓ Sinks, etc.

- SFP categories cover 632 CWEs,
- plus there are 8 deprecated CWEs.
- In addition, there are:
- 21 primary clusters
- 62 secondary clusters
- 310 discernible CWEs
- 36 unique SFPs.

# Semantic Templates (ST)

Semantic templates (ST) build mental models, which help us understand software weaknesses.

ST factor out chains of causes, resources and consequences that are present in CWEs.

Each ST is a human and machine understandable representation of the following phases:

- 1. Software faults that lead to a weakness
- 2. Resources that a weakness affects
- 3. Weakness attributes
- 4. Consequences/failures resulting from the weakness.

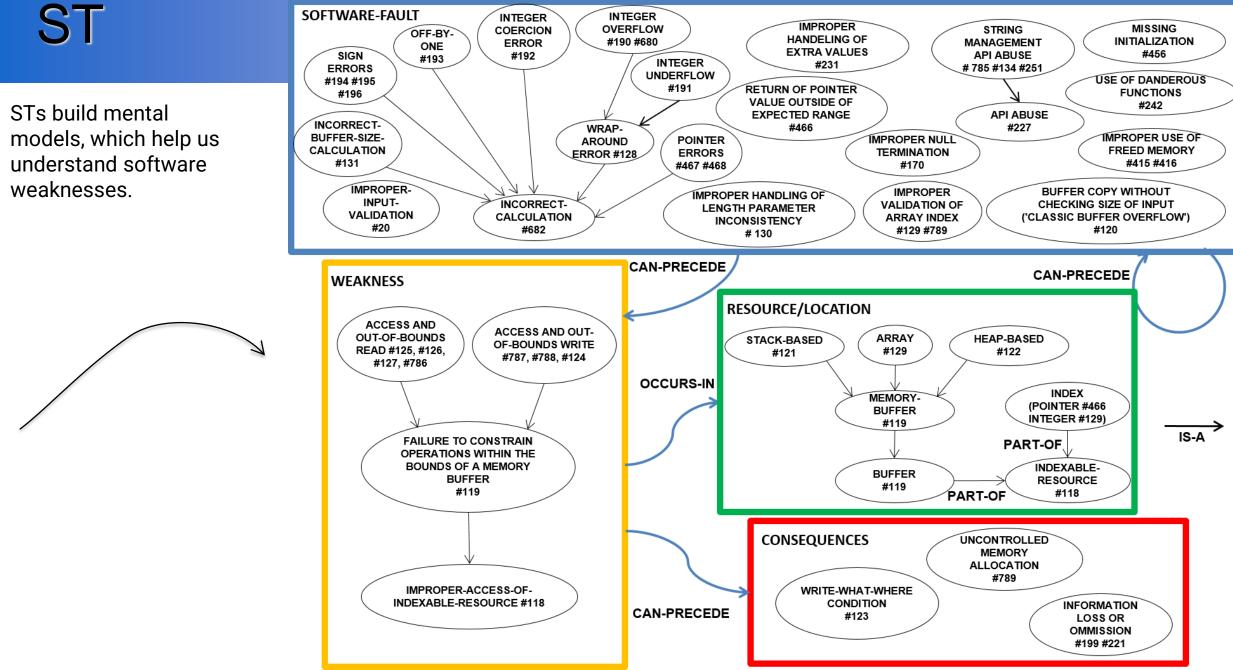
Fig. Phrases in descriptions and common consequences of <u>CWE-120</u>, colored according to ST: Fault, Resource/Location, Weakness, Consequence CWE-120: Buffer Copy without Checking Size of Input ('Classic Buffer Overflow')

Description Summary: The program copies an input buffer to an output buffer without verifying that the size of the input buffer is less than the size of the output buffer, leading to a buffer overflow.

Extended Description: A buffer overflow condition exists when a program attempts to put more data in a buffer than it can hold, or when a program attempts to put data in a memory area outside of the boundaries of a buffer. The simplest type of error, and the most common cause of buffer overflows, is the "classic" case in which the program copies the buffer without restricting how much is copied.

Common Consequences: Buffer overflows often can be used to execute arbitrary code, which is usually outside the scope of a program's implicit security policy. This can often be used to subvert any other security service. Buffer overflows generally lead to crashes. Other attacks leading to lack of availability are possible, including putting the program into an infinite loop.





### **Other Repositories/Classifications**

- The National Security Agency (NSA) Center for Assured Software (CAS) defines Weakness Classes in its "Static Analysis Tool Study - Methodology"
- The Software State-of-the-Art Resources (SOAR) Matrix:
  - Defines and describes a process for selecting and using appropriate analysis tools and techniques for evaluating software for software (security) assurance.
  - In particular, it identifies types of tools and techniques available for evaluating software, as well as technical objectives those tools and techniques can meet.
- Software Engineering Institute (SEI), Carnegie Mellon University, CERT C Coding Standard
- Open Web Application Security Project (OWASP): Vulnerability

#### → See <u>BF website</u>.

#### Common Vulnerabilities and Exposures (CVE) Common Attack Pattern Enumeration and Classification (CAPEC)

- CVE is a list of *instances* of security vulnerabilities in software.
  - More than 9000 CVEs assigned in 2014 Heartbleed is CVE-2014-0160.
  - NIST National Vulnerability Database (NVD) adds fixes, severity ratings, etc. for CVEs.
- CAPEC is a dictionary and classification taxonomy of known attacks

→ See: <u>https://cve.mitre.org/</u>

#### Problems with Current Bug Descriptions

### **Problems With Current Bug Descriptions**

The rise in cyberattacks lead to considerable community and government efforts to record software weaknesses, faults, failures, vulnerabilities and attacks.

→ However, none of the resulting repositories/enumerations are complete nor close to formal.

#### CWE – the Best, but also ...

- CWE is widely used:
  - ✓ By far the best dictionary of software weaknesses.
  - ✓ Many tools, projects, etc. are based on CWE.
- However, in CWE:
  - ✓ For very formal, exacting work, the Definitions are often inaccurate, imprecise or ambiguous.
  - ✓ Entrees are "coarse grained" each CWE bundles many stages, such as likely attacks, resources affected and consequences.
  - ✓ The coverage is uneven –

some combinations of attributes well represented and others not appearing at all.

### **CWE – Imprecise Definitions**

• CWE-78: Improper Neutralization of Special Elements used in an OS Command ('OS Command Injection'):

"The software constructs all or part of an OS command using externally-influenced input from an upstream component, but it does not neutralize or incorrectly neutralizes special elements that could modify the intended OS command when it is sent to a downstream component. "

→ Note that "using input", "intended command", and "incorrectly neutralizes" are imprecise!

## **CWEs – Overlaps or Gaps in Coverage**

### e.g. Buffer Overflow

 Writes before start and after end: CWE-124: Buffer Underwrite ('Buffer Underflow') CWE-120: Buffer Copy without Checking Size of Input ('Classic Buffer Overflow')

#### versus

- Writes (not expressed in title) in stack and heap: CWE-121: Stack-based Buffer Overflow CWE-122: Heap-based Buffer Overflow.
- Reads before start and after end: CWE-127: Buffer Under-read CWE-126: Buffer Over-read

but

No reads from stack and heap.

- ... while slight variants go on and on:
- CWE-123: Write-what-where Condition
- CWE-125: Out-of-bounds Read
- CWE-787: Out-of-bounds Write
- CWE-786: Access of Memory Location Before Start of Buffer
- CWE-788: Access of Memory Location After End of Buffer
- CWE-805: Buffer Access with Incorrect Length Value
- CWE-823: Use of Out-of-range Pointer Offset

### **CWE – Imprecise Definitions**

- Looking just at the cluster of buffer overflows, we see many problems.
- Here is CWE-119, the "root" of buffer overflows.

CWE-119: Improper Restriction of Operations within the Bounds of a Memory Buffer:

"The software performs operations on a memory buffer, but it can read from or write to a memory location that is outside of the intended boundary of the buffer."

- → Note that "read from or write to a memory location" is not tied to the buffer!
- → Strictly speaking, this definition is not correct, as any variable is "a memory location that is outside of the intended boundary of the buffer."
- → Our definition says that the software can read or write through the buffer a memory location that is outside that buffer.

And, this is just one example.

### **CWEs – Overlaps or Gaps in Coverage**

The empty cells in the table show the overlaps and gaps in the CWEs coverage of buffer overflow options with the following attributes considered:

- ✓ read/write
- ✓ before/after
- ✓ stack/heap

	Before	After	Either End	Stack	Неар
Read	CWE-127	CWE-126	CWE-125		
Write	CWE-124	CWE-120	CWE-123 CWE-787	CWE-121	CWE-122
Either R/W	CWE-786	CWE-788			

### CWE – Gaps → Use of Approximate CWE

### CVE-2018-19842 described with BF BOF

**Cause:** Boundary Not Checked Properly leads to Pointer Out or Range **Attributes:** 

<u>Access</u>: Read Boundary: Above Location: Stack Data Size: Small (1 byte) Excursion: Continuous Consequence: Program Crash leading to DoS

### https://docs.google.com/document/d/11mbdNYAu8EH-IPsacmSYhZhOYkkiSCEDUULbYFAGkM4/edit

<u>Note</u>: This CVE was identified by Kevin Greene (MITRE) as an illustration of assigning an approximate CWE (specifically, the generic <u>CWE-125 Out-of-bounds Read</u>), because there is no exact CWE about *Read* from *Above* the boundary of a buffer on the *Stack*.

### CWEs – Some are Too Generic

- <u>E.g.,</u> CWE-118 and CWE-119 are too generic.
- They do not specifically talk about read or write, before or after, and stack or heap.
- It's like to say "Oh, this is buffer overflow. Period." and give no specifics about the particular bug you are describing.
- While it is important to be able to give the specifics about the attributes we have identified for BF BOF.

### CWEs – Some are Only Causes

- E.g., CWE-680 and CWE-823 describe causes for BOF.
- While they may lead to buffer overflow bugs, these are not buffer overflow bugs themselves.
- $\rightarrow$  This is one more problem with CWE
  - ✓ some CWEs are classified not by the bug, but by a potential consequence (in this case buffer overflow) from that bug.

### CWEs – Some are Too Detailed

e.g. Path Traversal – CWE for every tiny variant:

- CWE-23: Relative Path Traversal
- CWE-24: Path Traversal: '../filedir'
- CWE-25: Path Traversal: '/../filedir'
- CWE-26: Path Traversal: '/dir/../filename'
- CWE-27: Path Traversal: 'dir/../../filename'
- CWE-28: Path Traversal: '..\filedir'
- CWE-29: Path Traversal: '\..\filename'
- CWE-30: Path Traversal: '\dir\..\filename'
- CWE-31: Path Traversal: 'dir\..\..\filename'
- CWE-32: Path Traversal: '...' (Triple Dot)
- CWE-33: Path Traversal: '....' (Multiple Dot)
- CWE-34: Path Traversal: '....//'
- CWE-35: Path Traversal: '.../..//

Buffer overflow isn't the only cluster with problems.

Looks like, it is a waste to have CWEs for every tiny variant of path traversal.

And if some other variant were identified, a new CWE would have to be created.

### CWEs – Not Always Easy to Find

• Example: How to figure out this CWE is related to Information Exposure

CWE-433: Unparsed Raw Web Content Delivery

- SFP researchers found it by an automated process and put it in SFP Secondary Cluster: Exposed Data.
- But if person had to do this, search in CWE does not help much.

# Software Fault Patterns (SFP) – Improve on CWEs

- SFP overcomes the problem of combinations of attributes in CWE.
- → For example, the SFP factored attributes are more clear than the irregular coverage of CWEs.

**CWE-119:** Improper Restriction of Operations within the Bounds of a Memory Buffer

**Summary:** The software performs operations on a memory buffer, but it can read from or write to a memory location that is outside of the intended boundary of the buffer. **Extended description:** Certain languages allow direct addressing of memory locations and do not automatically ensure that these locations are valid for the memory buffer that is being referenced. This can cause read or write operations to be performed on memory locations that may be associated with other variables, data structures, or internal program data. As a result, an attacker may be able to execute arbitrary code, alter the intended control flow, read sensitive information, or cause the system to crash. **CWE-120:** Buffer Copy without Checking Size of Input ('Classic Buffer Overflow') Summary: The program copies an input buffer to an output buffer without verifying that the size of the input buffer is less than the size of the output buffer, leading to a buffer overflow.

**Extended Description:** A buffer overflow condition exists when a program attempts to put more data in a buffer than it can hold, or when a program attempts to put data in a memory area outside of the boundaries of a buffer. **Common Consequences:** Buffer overflows often can be used

to execute arbitrary code. Buffer overflows generally lead to crashes.

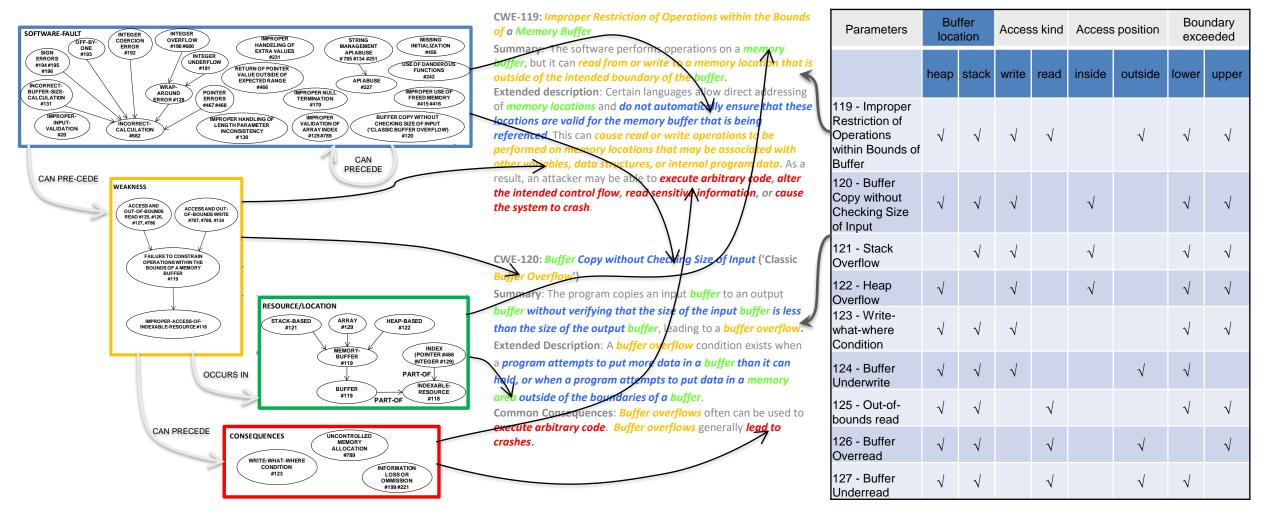
Parameters	Buffer location		Access kind		Access	position	Boundary exceeded			
	heap	stack	write	read	inside	outside	lower	upper		
119 - Improper Restriction of Operations within Bounds of Buffer	$\checkmark$	$\checkmark$	$\checkmark$	$\checkmark$		$\checkmark$	$\checkmark$	$\checkmark$		
120 - Buffer Copy without Checking Size of Input	$\checkmark$	$\checkmark$	$\checkmark$		$\checkmark$		$\checkmark$	$\checkmark$		
121 - Stack Overflow		$\checkmark$	$\checkmark$		$\checkmark$		$\checkmark$	$\checkmark$		
122 - Heap Overflow	$\checkmark$		$\checkmark$		$\checkmark$		$\checkmark$	$\checkmark$		
123 - Write-what- where Condition	$\checkmark$	$\checkmark$	$\checkmark$				$\checkmark$	$\checkmark$		
124 - Buffer Underwrite	$\checkmark$	$\checkmark$	$\checkmark$			$\checkmark$	$\checkmark$			
125 - Out-of- bounds read	$\checkmark$	$\checkmark$		$\checkmark$			$\checkmark$	$\checkmark$		
126 - Buffer Overread	$\checkmark$	$\checkmark$		$\checkmark$		$\checkmark$		$\checkmark$		
127 - Buffer Underread	$\checkmark$	$\checkmark$		$\checkmark$		$\checkmark$	$\checkmark$			

## Semantic Templates (ST) – Improve on CWEs, too

		Aderstand software weaknesses. Summary: The software performs operations on a memory buffer, but it can read from or write to a memory location that is outside of the intended boundary of the buffer. Extended description: Certain languages allow direct addressing of memory locations and do not automatically ensure that these locations are valid for the memory buffer that is being referenced. This can cause read or write operations to be performed on memory locations that may be associated with other variables, data structures, or internal program data. As a result, an attacker may be able to execute arbitrary code, alter the intended control flow, read sensitive information, or cause the system to crash. CWE-120: Buffer Copy without Checking Size of Input ('Classic Buffer Overflow') Summary: The program copies an input buffer to an output buffer without verifying that the size of the input buffer is less than the size of the output buffer, leading to a buffer overflow. Extended Description: A buffer overflow condition exists when a program attempts to put more data in a buffer than it can hold, or	Parameters	Parameters Buffer location		Access kind		Access position		Boundary exceeded	
	us understand software weaknesses.			heap	stack	write	read	inside	outside	lower	upper
	Each ST is a human and machine understandable representation of: 1. Software faults that lead to a weakness		119 - Improper Restriction of Operations within Bounds of Buffer		V	$\checkmark$			$\checkmark$	$\checkmark$	$\checkmark$
	<ol> <li>2. Resources that a weakness affects</li> <li>3. Weakness attributes</li> </ol>		120 - Buffer Copy without Checking Size of Input	$\checkmark$	$\checkmark$	$\checkmark$		$\checkmark$		$\checkmark$	$\checkmark$
	4. Consequences/failures resulting from the weakness		121 - Stack Overflow		$\checkmark$	$\checkmark$		$\checkmark$		$\checkmark$	
	the weakness.		122 - Heap Overflow	$\checkmark$		$\checkmark$		$\checkmark$		$\checkmark$	$\checkmark$
			123 - Write- what-where Condition	$\checkmark$	$\checkmark$	$\checkmark$				$\checkmark$	$\checkmark$
			124 - Buffer Underwrite		$\checkmark$	$\checkmark$			$\checkmark$	$\checkmark$	
		when a program attempts to put data in a memory area outside of the boundaries of a buffer.	<i>utside of</i> $125 - Out-of- \sqrt{\sqrt{\sqrt{\sqrt{\sqrt{\sqrt{\sqrt{\sqrt{\sqrt{\sqrt{\sqrt{\sqrt{\sqrt{\sqrt{\sqrt{\sqrt{\sqrt{\sqrt{$		$\checkmark$	$\checkmark$					
		Common Consequences: Buffer overflows often can be used to execute arbitrary code. Buffer overflows generally lead to crashes.	126 - Buffer Overread	$\checkmark$	$\checkmark$				$\checkmark$		$\checkmark$
			127 - Buffer						$\checkmark$		

Underread

## Semantic Templates (STs) – Improve on CWEs, too



### But SFP & ST Also Have Problems

- Software Fault Patterns (SFP):
  - $\checkmark\,$  are an excellent advance
  - ✓ "factor" weaknesses into parameters,

✓ But:

- do not include upstream causes or consequences, and
- are based solely on CWEs.
- $\rightarrow$  SFPs do not tie fault clusters to:
  - causes or chains of fault patterns
  - consequences of a particular vulnerability.
- → Since SFP were derived from CWEs, more work is needed for embedded or mobile concerns, such as, battery drain, physical sensors (e.g. Global Positioning System (GPS) location, gyroscope, microphone, camera) and wireless communications.

<u>Note</u>: SFP is coupled with a meta-language, Semantics of Business Vocabularies and Rules (SBVR), in which causes, threats, consequences, etc. may be expressed. However, SFP does not have an integrated means of expressing them.

### **But SFP & ST Also Have Problems**

- Semantic Templates (ST):
  - ✓ Collect CWEs into four general areas:
    - Software-fault
    - Weakness
    - Resource/Location
    - Consequences.
  - ✓ But:
    - are only guides to aid human comprehension.

- The other existing bug descriptions also have their own limitations.
- They are based on CWEs and don't go beyond CWEs.

Need for Structured, Precise, Orthogonal Approach

## Need for Structured, Precise, Orthogonal Approach

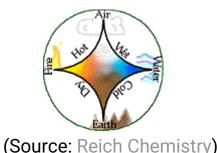
- Without accurate and precise classification and comprehension of all possible types of software bugs, the development of reliable software will remain extremely challenging.
- As a result the newly delivered and the legacy systems will continue having security holes despite all the patching to correct errant behavior.

### We don't (yet) know the best structure for bugs descriptions.

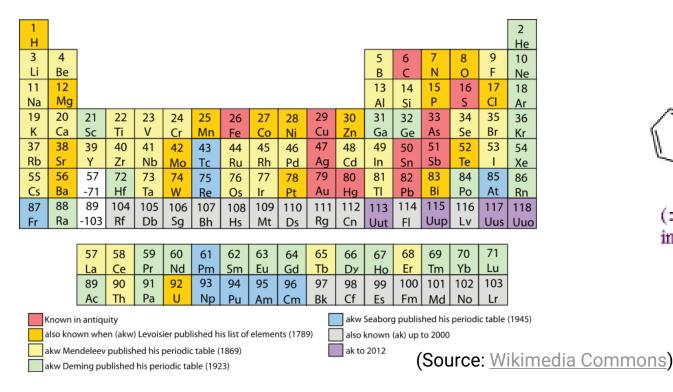
But, for analogies on what we are embarking on, let's look at some well-know organizational structures in science ...

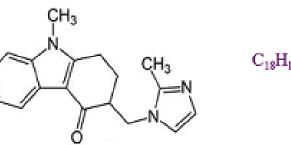
# **Periodic Table & Others to Describe Molecules**

- Greeks used the terms element and atom Aristotle: substances are a mix of Earth, Fire, Air, or Water.
- Alchemists cataloged substances, such as alcohol, sulfur, mercury, and salt. (note: Lavoisier had light and caloric on his 33 elements list!)



Periodic table reflects atomic structure & forecasts properties of missing elements.





 $C_{12}H_{10}N_{3}O$ 

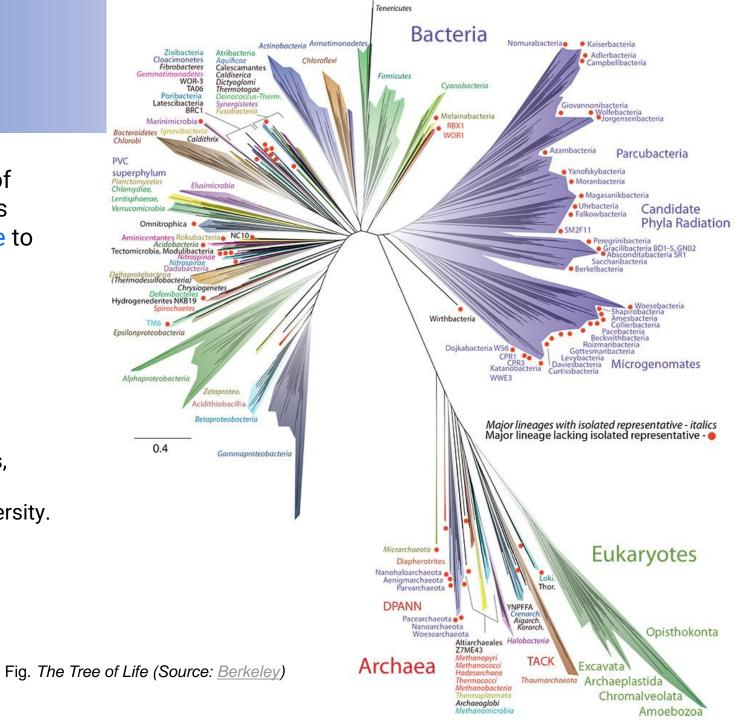
(±) 1, 2, 3, 9-tetrahydro-9-methyl-3-[(2-methyl-1Himidazol-1-yl)methyl]-4H-carbazol-4-one

> Zofran ODT has a chemical formula ( $C_{18}H_{19}N_3O$ ), structural formula (picture), and a detailed name.

# Tree of Life

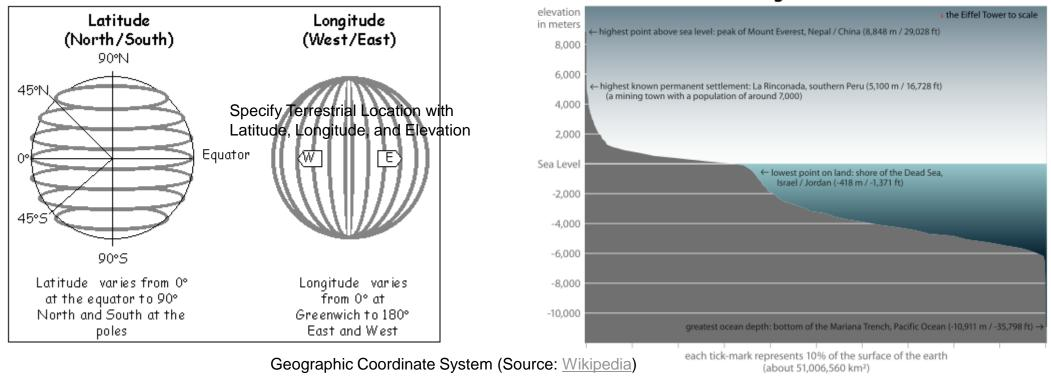
Discoveries of more than 1,000 new types of Bacteria and Archaea over the past 15 years have dramatically rejiggered the Tree of Life to account for these microscopic life forms.

- Divides life into three domains:
  - ✓ Bacteria
  - ✓ Archaea
  - ✓ Eukaryotes.
- Clearly shows "life we see around us plants, animals, humans" and other Eukaryotes – represent a tiny percentage of world's biodiversity.



### **Geographic Coordinate System**

Specify Any Terrestrial Location using Latitude, Longitude, and Elevation.



#### **Elevation Histogram of the Earth's Crust**

### **Precise Medical Language**

Medical professionals have terms to precisely name muscles, bones, organs, conditions, diseases, etc.

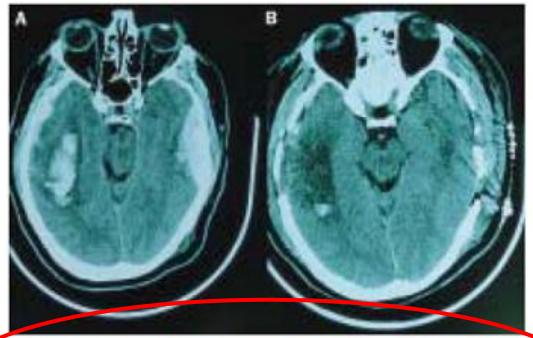


Figure 2: Computed tomography of a comatose patient with a left temporal epidural haematoma, right parenchymal temporal lobe haematoma, and a right convexity subdural haematoma before and after craniotomy and evacuation of haematomas

- The caption uses precise medical terminology.
- They are not trying to obfuscate.
- They are "painting a picture" (adding arrows and circles) with words.

→ So, just as a doctor would be hampered by only being able to say, "this thingy here", software assurance work is more difficult, because of the lack of a precise common vocabulary (ontology).

(Source: <a href="http://i.stack.imgur.com/uLH9P.jpg">http://i.stack.imgur.com/uLH9P.jpg</a>)

### **Current BF Classes**

### **Current BF Classes**

- 1. Information Exposure (IEX)
- 2. Randomness Cluster (RND)
  - Pseudo-Random Number Bugs (PRN)
  - True-Random Number Bugs (TRN)
- 3. Cryptography Cluster (CRY)
  - Key Management Bugs (KMN)
  - Encryption Bugs (ENC)
  - Verification Bugs (VRF)

- 4. Access Control Cluster (ACC)
  - Identity Proofing (IDP)
  - Authentication Bugs (ATN)
  - Authorization Bugs (ATZ)
- 5. Memory Cluster (MEM)
  - Memory Allocation Bugs (MAL)
  - Memory Use Bugs (MUS) Buffer Overflow (BOF) → refined

6. Injection (INJ)  $\rightarrow$  refined

7. Control of Interaction Frequency (CIF)  $\rightarrow$  refined

### **Information Exposure Faults**

Formalizing information exposure faults would help researchers and practitioners identify them and avoid related failures.

To describe them, we developed:

- A general descriptive Model of Information Exposure
- One new BF class:
  - ✓ Information Exposure (IEX)

### **Information Exposure (IEX)**

## **Information** Exposure

- Information and data can be stored, transferred, and used by digital systems.
- Information exposure (information leaks) occurs when the system inadvertently reveals sensitive information inappropriately.
- → Exposure of sensitive information can be harmful on its own. In addition, it could enable further attacks.
- Through information exposure the software may reveal:
  - login credentials
  - private keys
  - state and system data
  - personal data
  - financial data
  - health data
  - business data.

- The terms "data" and "information" are often used interchangeably
  - *Data* is a set of values of qualitative or quantitative variables.
  - Information is any entity or form that provides the answer to a question of some kind or resolves uncertainty.
- To what extent data is informative to someone depends on how unexpected it is to that person.
  - Data has no meaning, while
  - Information has meaning.
- Information and data are on a continuum:
  - Bits in memory are data. Without external context (meaning), the bits might represent an integer, a memory address, a set of flags or other low-level information.
  - At a higher level, the integer could be someone's age, the number of characters in a document, or a temperature.

- In software, information is generated by processing data.
- We distinguish between information that is sensitive and information that is not
  - Certain kinds of information can be indirectly sensitive: when revealed can lead to harmful consequences.
- → If sensitive information at rest is properly encrypted (see BF ENC), then information cannot be exposed, assuming a secure decryption key.
- $\rightarrow$  If information is communicated via a secure channel, it cannot be exposed either.
- Sensitive information includes:
  - ✓ Credentials
  - ✓ System data
  - ✓ State data
  - ✓ Cryptographic data
  - ✓ Digital documents
  - ✓ Personally identifiable data
  - ✓ Business data.

- Credentials include: passwords, tokens, smart cards, digital certificates, and biometrics, such as fingerprints, hand configuration, retina, iris, and voice characteristics.
- System data could be: pathnames, configurations, logs, and Web usage.
- State data includes: operational data, such as SQL (Structured Query Language) table and column names, and server names.
- Cryptographic data is: hashes, keys, and keying material, such as cryptographic keys, initialization vectors, shared secrets, domain parameters, random seeds, salts, and nonces.

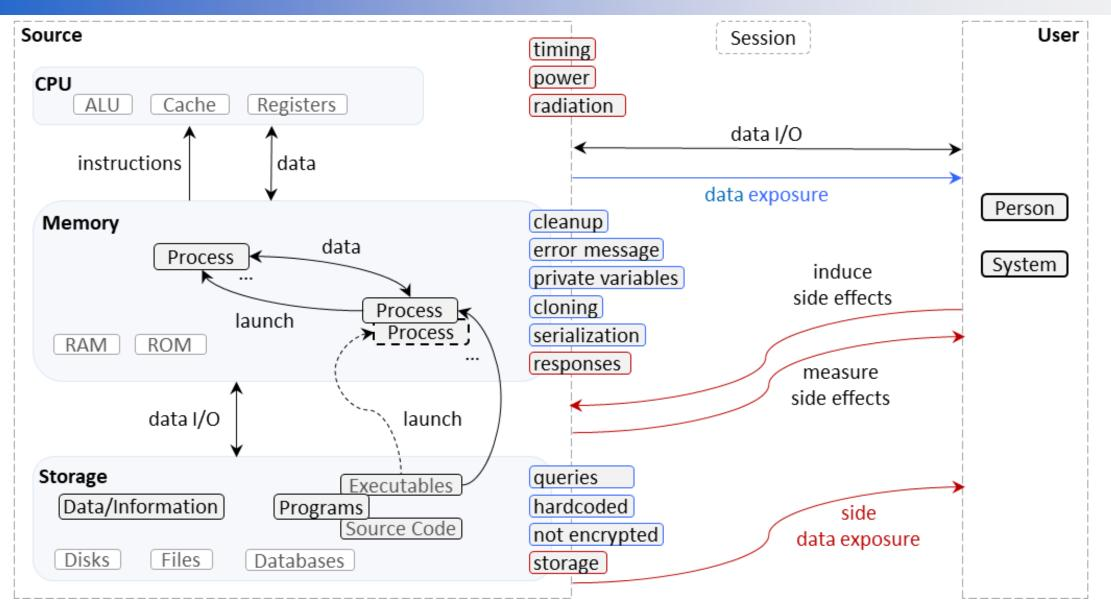
- Personally identifiable data could be used to distinguish people:
  - personally identifiable information (PII):
     e.g. SSN, driver's license number, and ID card number
  - personally identifiable financial information (PIFI) –
     e.g. financial account numbers with security codes/ access codes/ passwords
  - payment card information:

e.g. cardholder name, expiration date, card verification value (CVV2 for Visa), card validation code, for MasterCard (CVC2), personal identification number (PIN) or PIN block, content of magnetic stripe.

- protected health information:
  e.g. patient medical record or payment history.
- Business data:
  - e.g. intellectual property and trade secrets, operational and inventory data, and industry-specific data, in addition to customer and employee data.

To understand information exposure,

- We developed a general descriptive model that
- Shows through what channels software could expose information.
- → Exposure is to any entity that should not have that information, not just information that is a security concern.



67

- Information is stored on disks in files or in databases.
- Programs (source code and executables) are also stored on a disk in files and do not require any other resources.
  - A program is comprised of functions invocations.
  - Most functions process input data into output information or data.
  - A process is a program in execution and holds resources such as CPU, memory, storage, and I/O.
  - A program can involve more than one process.
  - A session is a temporary, interactive information interchange (I/O) between two or more devices, or between a computer and a user (e.g. login session).

- Information exposure may happen when:
  - either unintended information is carried, or
  - an unintended recipient gets the information.
- The exposure may be:
  - accidental or
  - because of intentional attacker actions.
- Exposure is through:
  - Legitimate Channels
    - incl. Diagnostic Channels
  - Side Channels
    - incl. Covert Channels

## BF: IEX Model – Legitimate Channels

Information could leak through *legitimate channels* during normal use of software via:

- Information display
- Queries  $\rightarrow$  e.g. query strings in SQL queries or GET requests
- Hardcoded information  $\rightarrow$  e.g. passwords or cryptographic keys
- Class cloning
- Serializable classes
- Removing previously used information
- Buffer claeanup dead store removal
- Use of realloc()
- Session-ID length
- Sessions state boundaries
- Caching
- Session cleanup.

### **BF: IEX Model – Diagnostic Channels**

- A *diagnostic channel* (error channel) is a legitimate channel that helps users and developers diagnose, find, and correct input or code errors.
- Information may be leaked via:
  - error messages
  - exception handling messages
  - other responses to erroneous inputs or erroneous data processing.
- If an attacker forces an internal fault, it may divulge sensitive information, including details on the software implementation logic.

### BF: IEX Model – Side Channels

- A *side channel* is not intended to transmit information; however, it does transmit information.
- Information may be revealed or deduced due to discrepancies or behavioral inconsistencies:
  - conveying different responses (e.g. depending on if an operation is successful or not)
  - taking different time (e.g. CPU timing)
  - consuming different power
  - using different storage,
  - emitting different electromagnetic radiation.
- Behavioral inconsistency could be:
  - internal
  - external.

### **BF: IEX Model – Covert Channels**

- A *covert channel* is a side channel that is created deliberately as a hidden communication channel.
- $\rightarrow$  A covert channel, for example, can be created by abusing TCP/IP.
- Unfortunately, a covert channel may be created by optimization techniques, such as:
  - compiler optimizations
  - speculative executions.

Examples of side/covert information exposure attacks are:

- ✓ Meltdown
- ✓ Spectre
- $\checkmark$  and the inference attacks.

# BF IEX Model – More on Side Channels

- In a side channel, it is common for an attacker to control both:
  - the part that induces the side effect and
  - the part that measures it.
- In other cases, there could be two collaborating attackers:
  - an unauthorized user controlling the part that induces the side effect and
  - a third party controlling the part that measures it.
- There could be also:
  - only a passive attacker, who observes an existing (not induced) behavioral inconsistency.
- $\rightarrow$  Usually, statistical analysis of the measurements is involved.

# **BF: Information Exposure (IEX)**

 Our Definition: Information is leaked through <u>legitimate</u> or <u>side</u> <u>channels</u>.

Note that leakage to an entity that should not have information is included, not just leakage that is a security concern.

#### IEX is related to: BOF, INJ, CIF, ENC, VRF, KMN, TRN, PRN.

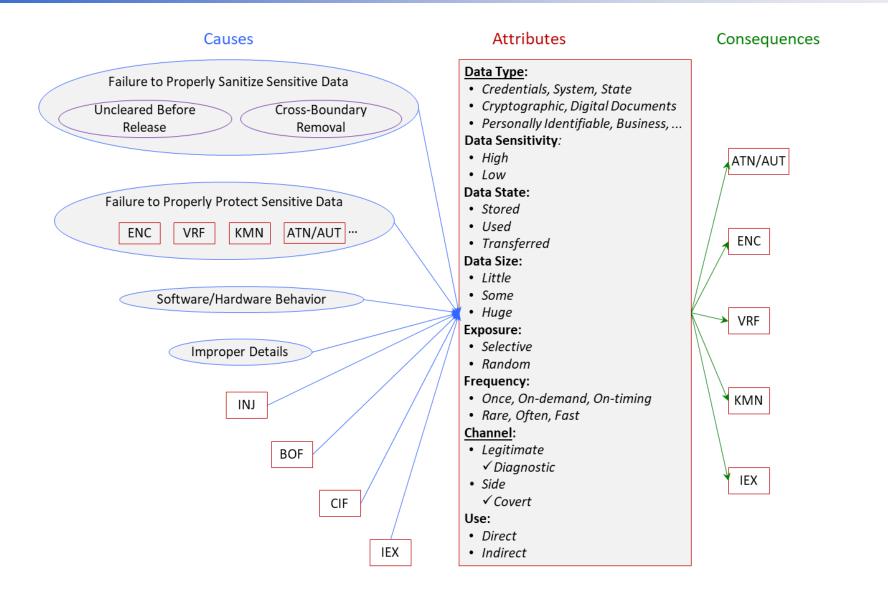
#### Related CWEs and SFPs:

CWEs related to IEX are: 8, 11, 13, 200, 201, 202, 203, 204, 205, 206, 207, 208, 209, 210, 211, 212, 213, 214, 215, 226, 244, 260, 359, 377, 385, 402, 403, 433, 488, 492, 495, 497, 498, 499, 524, 514, 515, 525, 527, 528, 529, 530, 532, 535, 536, 537, 538, 539, 540, 541,546, 548, 550, 552, 555, 598, 612, 615, 642, 651, 668.

There are many related CWEs, because information exposure can be the consequence of many weaknesses.

• The only related SFP cluster is SFP Primary Cluster: Information Leak.

#### **IEX: Causes, Attributes, and Consequences**



- <u>Data Type</u> Credentials, System Data, State Data, Cryptographic Data, Digital Documents, Personally Identifiable Data, Business Data, etc.
- **Data Sensitivity** High, Low. This indicates the sensitivity level of leaked data/information.
  - Highly sensitive information that is properly encrypted, or information that is non-sensitive would not result in harm if exposed.
  - Non-sensitive information could be:
    - public records
    - phone books, or
    - online directories.

- Data State Stored, Used, Transferred. This reflects if the data is at rest, in use, or in transit.
  - Data can be at rest in:
    - files (e.g. initialization, include, temporary, configuration, log server, debug, cleanup, email attachment, login buffer, executable, backup, core dump, access control list, private data index)
    - directories (e.g. Web root, FTP root, CVS repository), or
    - on discs.
  - Data can be in use by functions/programs via:
    - source code (incl. comments)
    - threads
    - registries,
    - cookies
    - GUI
    - environmental variables.
  - Data can be also in transit:
    - between processes or
    - over a network.

• Data Size – Little, Some, Huge.

This indicates how much data/information is leaked.

- These distinctions are important in some cases:

 $\rightarrow$  For example, Heartbleed might not have been a severe problem if it just exfiltrated a little data. The fact that it may exfiltrate a huge amount of data greatly increases the chance that very important information will be leaked.

• Exposure – Selective, Random.

This reflects if an attacker can choose what information to expose or where.

- Selective means the attacker can choose where and what to read.
- Random is like going through the trash (e.g. Heartbleed).
- **Frequency** Once, On-demand, On-timing, Rare, Often, Fast. This indicates how often the exposure can/does occur.
  - On-timing means depending on timing (e.g. in a race condition).

Note: Frequency \* Size = Rate.

- <u>Channel</u> Legitimate, Diagnostic, Side, Covert.
   This indicates the medium by which information was leaked.
- Use Direct, Indirect.
  - Direct means leaked data/information is valuable on its own.
  - Indirect means it is only useful for launching other attacks.

 $\rightarrow$  IEX is a high level class, so sites do not apply.

### **IEX: Causes and Consequences**

In the graph of causes:

- Uncleared Before Release means information going from one control sphere back to the general pool.
- Cross-Boundary Removal means information going from one control sphere to another control sphere. (A control sphere is a set of resources and behaviors that are accessible to a single actor or a group of actors that all share the same security restrictions.)
- *Protect Sensitive Data* also covers preparing sensitive data.
- Software/Hardware Behavior covers algorithms and execution. Observable behavior (time, power, cache lines) depends on the data.
- Improper Details include: passwords, paths, SQL query structure/logic, etc. in error/exception, etc. messages.

### **IEX: Causes and Consequences**

- ENC includes:
  - failure to encrypt (cleartext storage, recoverable format storage, cleartext transmission)
  - failure to properly encrypt (inadequate encryption strength, use of risky/broken cryptographic algorithm, missing required cryptographic step, use of hard-coded cryptographic key).
- ATN/AUT includes:
  - improper authentication
  - credentials compromise
  - account access.
- INJ includes:
  - adding commands and
  - masking legitimate commands or information.
- CIF includes limiting the number of failed log in attempts (if there is no limit, account names or passwords may be discovered by brute force attacks).

Note: One IEX fault may lead to another IEX.

#### **IEX: Causes and Consequences**

Note: One IEX fault may lead to another IEX.

 $\rightarrow$  e.g.,

IEX of all client credit cards may be caused by earlier IEX of the password for a privileged account.

## IEX: Example 1 – CVE-2007-5172

CVE-2007-5172:

"Quicksilver Forums before 1.4.1 allows remote attackers to obtain sensitive information by causing unspecified connection errors, which reveals the database password in the resulting error message." [1]

[1] The MITRE Corporation, CVE-2001-1141, <u>http://cve.mitre.org/cgi-bin/cvename.cgi?name=cve-2007-5172</u>.

## IEX: Example 1 – CVE-2007-5172

#### CVE-2007-5172 description using IEX taxonomy:

<u>IEX 1</u> of password leads to <u>ATN</u> leads to <u>IEX 2</u>. **IEX 1** 

**Cause**: Improper Details (error message displays password) **Attributes**:

Data Type: Credentials (password) Data Sensitivity: High Data State: Stored Data Size: Little Exposure: Selective Frequency: On-Demand Channel: Diagnostic (connection error message) Use: Indirect Consequences: ATN.

**ATN** (to be described once the ATN class is developed).

#### <u>IEX 2</u>

**Cause**: Failure to Properly Protect Sensitive Data (password) **Attributes**:

<u>Data Type</u>: Any (user data) Data Sensitivity: Low/High Data State: Stored Data Size: Huge Exposure: Selective Frequency: On-Demand <u>Channel</u>: Legitimate Use: Direct (valuable on its own) Consequences: Any IEX consequence.

### IEX: Example 2 – CVE-2004-0243

CVE-2004-0243:

"AIX 4.3.3 through AIX 5.1, when direct remote login is disabled, displays a different message if the password is correct, which allows remote attackers to guess the password via brute force methods." [1]

[1] The MITRE Corporation, CVE-2001-1141, <u>http://cve.mitre.org/cgi-bin/cvename.cgi?name=cve-CVE-2004-0243</u>.

### IEX: Example 2 – CVE-2004-0243

#### CVE-2004-0243 description using IEX taxonomy:

IEX 1 of password leads to ATN leads to IEX 2. IEX 1

Cause: Program Behavior

(different responses for correct vs incorrect password) Attributes:

Data Type: Credentials (password)

Data Sensitivity: High

Data State: Used

Data Size: Little

Exposure: Selective

Frequency: On-Demand

<u>Channel</u>: Side (response inconsistency – message replies allow brute force password guessing) Use: Indirect

Consequences: ATN.

**<u>ATN</u>** (to be described once the ATN class is developed).

#### <u>IEX 2</u>

**Cause**: Failure to Properly Protect Sensitive Data (password) **Attributes**:

Data Type: Any (user data) Data Sensitivity: Low/High Data State: Stored Data Size: Huge Exposure: Selective Frequency: On-Demand Channel: Legitimate Use: Direct (valuable on its own) Consequences: Any IEX consequence.

# IEX: Example 3 – CVE-2017-5753 and CVE-2017-5715 (Spectre)

CVE-2017-5753:

"Systems with microprocessors utilizing speculative execution and branch prediction may allow unauthorized disclosure of information to an attacker with local user access via a side-channel analysis." [1]

#### CVE-2017-5715:

"Systems with microprocessors utilizing speculative execution and indirect branch prediction may allow unauthorized disclosure of information to an attacker with local user access via a side-channel analysis." [2]

The MITRE Corporation, CVE-2001-1141, <u>http://cve.mitre.org/cgi-bin/cvename.cgi?name=cve-CVE-2017-5753</u>.
 The MITRE Corporation, CVE-2001-1141, <u>http://cve.mitre.org/cgi-bin/cvename.cgi?name=cve-CVE-2017-5715</u>.

# IEX: Example 3 – CVE-2017-5753 and CVE-2017-5715 (Spectre)

CVE-2017-5753 and CVE-2017-5715 description using IEX taxonomy:

Cause: Hardware Behavior (CPU speculative execution) Attributes: Data Type: Any (user's data) Data Sensitivity: High Data State: Stored Data Size: Huge Exposure: Selective Frequency: On-Demand Channel: Side (cache-based timing) Use: Any Consequences: Any IEX consequence.

# IEX: Example 4 – CVE-2017-5754 (Meltdown)

CVE-2017-5754:

"Systems with microprocessors utilizing speculative execution and indirect branch prediction may allow unauthorized disclosure of information to an attacker with local user access via a side-channel analysis of the data cache." [1]

[1] The MITRE Corporation, CVE-2017-5754, http://cve.mitre.org/cgi-bin/cvename.cgi?name=cve-CVE-2017-5754.

# IEX: Example 4 – CVE-2017-5754 (Meltdown)

CVE-2017-5754 description using IEX taxonomy:

```
      Cause: Hardware Behavior (CPU out-of-order execution)

      Attributes:

      Data Type: Any (passwords in password manager or browser, photos, emails, even business-critical documents)

      Data Sensitivity: High

      Data State: Stored (in kernel-memory registries of other processes or virtual machines in the cloud)

      Data Size: Huge

      Exposure: Selective

      Frequency: On-Demand

      Channel: Covert (cache-based timing)

      Use: Any

      Consequences: Any IEX consequence.
```

# **IEX – Conclusion**

- We presented:
  - a general model of Information Exposure and
  - defined a new BF class, (IEX), including:
    - a rigorous definition
    - static attributes of the class, and
    - their related dynamic properties, such as proximate causes, consequences and sites.
- IEX is a very pervasive class, as:
  - many vulnerabilities lead to IEX, and
  - IEX may further lead to other faults.
- We analyzed particular vulnerabilities related to IEX and provide clear IEX descriptions.
- We showed that the BF-structured descriptions are quite concise, while still far clearer than unstructured explanations that we have found.
- We had to refine many of the previously defined BF classes.

## **IEX – Conclusion**

- IEX joins other rigorously-defined BF classes, such as:
- 1. Randomness Cluster (RND)
  - Pseudo-Random Number Bugs (PRN)
  - True-Random Number Bugs (TRN)
- 2. Cryptography Cluster (CRY)
  - Key Management Bugs (KMN)
  - Encryption Bugs (ENC)
  - Verification Bugs (VRF)
- 3. Access Control Cluster (ACC)
  - Authentication Bugs (ATN)
  - Authorization Bugs (AUT)

### **IEX – Conclusion**

#### • Lessons Learned and Future Work

- At first, we had difficulties distinguishing strictly security-related leaks from other information exposure. However, we realized that "information exposure" is to any entity that should not have that information, not just leaks that are a security concern.
- An IEX fault could actually be a cause of another IEX or the consequence of a preceding IEX. We learned that as we add more classes, such as IEX, we start chaining classes, consequences and causes in BF.
- Work on explaining more information exposure faults using IEX and chains of BF classes will help us determine where our BF taxonomy needs refinement.
- We will have to expand and refine many of the previously created BF descriptions of faults.
- → Our goal is for BF to become software developers' and testers' "Best Friend."

#### **Randomness Cluster (RND):**

- Pseudo-Random Number Bugs (PRN)
- True-Random Number Bugs (TRN)

#### **RND: Randomness Classes in BF**

Random number generators may have weaknesses (bugs) and applications using such may become vulnerable to attacks.

Formalization of randomness bugs would help researchers and practitioners identify them and avoid security failures.

We have developed a general descriptive model of randomness and have defined two Randomness BF classes:

- True-Random Number Bugs (TRN)
- Pseudo-Random Number Bugs (PRN)

### Randomness

- Randomness has application in many fields, including:
  - ✓ Cryptography ✓ Politics
  - ✓ Simulation
    ✓ Science
  - ✓ Statistics✓ Gaming.
- Any specific use has its own requirements for randomness
  - e.g., random bit generation for cryptography or security purposes has stronger requirements than generation for other purposes.

For cryptography or security purposes, NIST recommends use of cryptographically secure PRBGs: subject to the requirements in NIST SP 800-90A, NIST SP 800-90B and NIST SP 800-90C.

- Satisfying the requirements for a particular use can be surprisingly difficult.
- Weaknesses (bugs) in RNGs may lead to:
  - $\checkmark\,$  wrong results from the algorithms that use the generated numbers or
  - $\checkmark$  allow attackers to recover secret values, such as passwords and cryptographic keys.

### **Randomness** Generation

We separate randomness generation in two distinct processes:

- True-random number generation:
  - > nondeterministic (full entropy)
  - > uses entropy sources.
- Pseudo-random number generation:
  - ➤ deterministic
  - > uses true-random numbers as seeds.
  - PRBGs are used to extend the true-random seeds, produced by a TRBG if the seed has length n, the output of the PRBG can have length m, where m > n.
    - $\rightarrow$  However, a PRBG cannot increase the entropy of its seed.
  - It is possible though for a PRBG to use non-random seeds (e.g., for generating random numbers for simulation or game algorithms).

### **Randomness** Attacks

Examples of attacks related to randomness generation are:

- Direct RSA common factor attack
- Cryptanalytic attack
- Input based attack
- > State compromise attack.

### **BF: RND Model**

Our BF randomness bugs (RND) model:

- Shows in which software components of TRNG and PRNG bugs can occur
- Is descriptive and not prescriptive

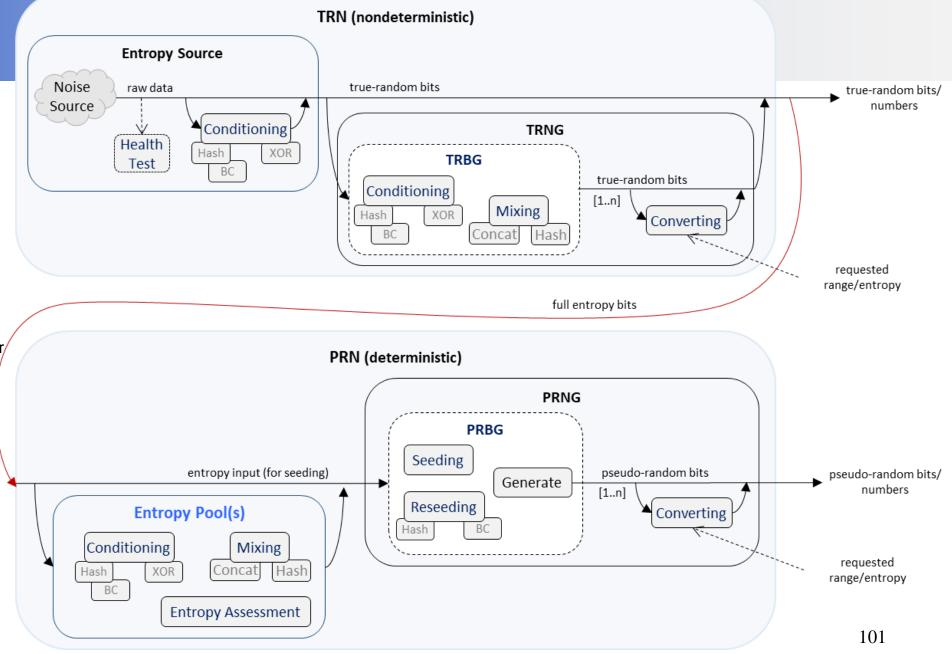
→ Should not be used as a model for construction of RBGs
 ( NIST SP 800-90C specifies construction of RBGs using the mechanisms and entropy sources described in SP 800-90A and SP 800-90B, respectively.)

# BF: RND Model

TRN – True-Random Number Bugs PRN – Pseudo-Random Number Bugs

TRBG: True-Random Bit Generator TRNG: – True-Random Number Generator

PRBG – Pseudo-Random Bit Generator PRNG – Pseudo-Random Number Generator BC – Block Cipher



# **BF: RND Model**

Two distinct processes:

- TRN covers bugs related to:
  - entropy sources
  - ➤ TRBGs
  - > TRNGs.

- PRN covers bugs related to:
  - > entropy pools
  - ➢ PRBGs
  - ➤ PRNGs.

Although, output from the former process may be used as input to the latter (see the red arrow), they are distinct as bugs related to each have different causes, attributes, and consequences.

- The random bits are optionally converted in a pseudo-random number based on the range that applications provide as an argument.
- If live entropy source is used, the PRBG is said to support prediction resistance.
- PRNGs are algorithmic and can have bugs. Most PRNGs are not cryptographically secure.

# **BF: True-Random Number Bugs (TRN)**

• We define True-Random Number Bugs (TRN) as:

The software generated output does not satisfy all <u>use-specific true-randomness</u> <u>requirements</u>.

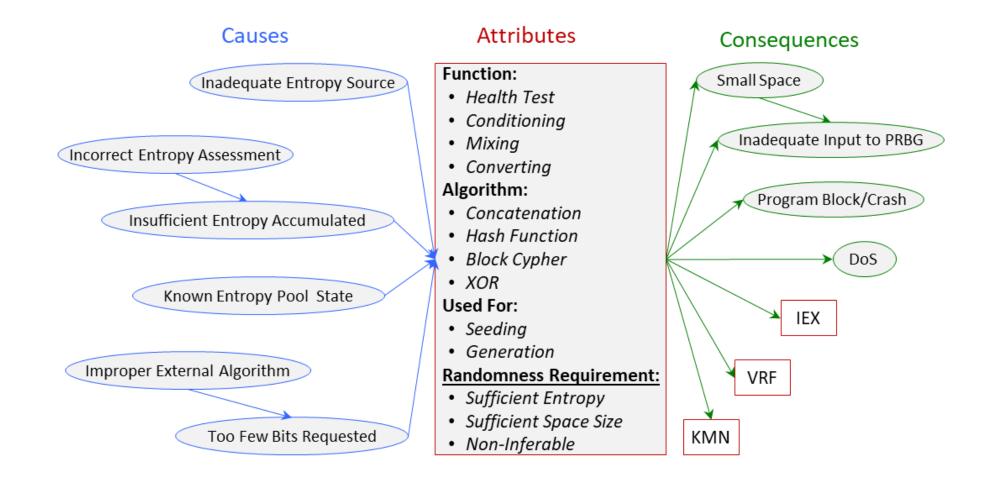
Note that the output sequence is of random bits, where values are obtained from one or more sources of entropy.

TRN is related to: PRN, ENC, VRF, KMN, IEX.

Related CWEs, SFPs:

- ✓ SFP Primary Cluster: Predictability, which is CWE-905 with members CWE 330 to 344.
- Among them, TRN CWEs: 330, 331, 332, 333, 334, 337, 339, 340, 341, 342, 343.

#### **TRN: Causes, Attributes, and Consequences**



# **TRN:** Attributes

#### • Function:

- ✓ Health Test
- ✓ Conditioning
- ✓ Mixing
- ✓ Output
- ✓ Converting.
- Algorithm:
  - ✓ Hash Function
  - ✓ Block Cipher
  - ✓ XOR, etc.

#### • Used For (what the output sequence is used for):

- ✓ Seeding
  - as a seed for a PRNG
- $\checkmark$  Generation
  - of passwords or cryptographic keying material (keys, nonces).

## **TRN:** Attributes

- Randomness Requirement (this is the failed requirement):
  - ✓ Sufficient Entropy
  - ✓ Sufficient Space Size
  - ✓ Non-Inferable.
- The notion of entropy used here is min-entropy, which is a measure of how difficult it is to guess the most likely entropy source output. (Let x be a random variable such that the set of its possible values is finite. Let P be the set of probabilities of X having those values. Then the min-entropy of X is -log<sub>2</sub> max(P).)
- Space size the number of elements of the space of possible outputs.
   (If the number of different outputs is not sufficiently large, there is a vulnerability to a brute force attack.)
- Non-inferable one cannot recover from known (guessed) information anything about the TRBG output. (TRBGs used for cryptography/security must satisfy the Non-Inferable randomness requirement.)

 $\rightarrow$  TRN is a high level class, so sites do not apply.

### **TRN: Causes & Consequences**

#### • In the graph of causes:

- Incorrect Entropy Assessment may result in TRN output having insufficient entropy.
   For example, a certain number of bits with full entropy may be needed, and because of Incorrect Entropy Assessment, the output may have insufficient entropy.
- In the graph of consequences:
  - Inadequate Input to PRNG could be: repeating, weak, insufficiently random, predictable, small space seed or other input.
  - A program may crash or block if it runs out of random number".
  - Denial of Service (DoS) can be a direct consequence.
  - KMN as in finding private keys from public keys using a common factor attack.
  - VRF as of using a predictable random number with a signature algorithm, such as DSA.
  - IEX could be of the exact value of a generated random number or a small range of values from which the generated random number is easy to figure out.

### TRN: Example – CVE-2008-0141

CVE-2008-0141:

"actions.php in WebPortal CMS 0.6-beta generates predictable passwords containing only the time of day, which makes it easier for remote attackers to obtain access to any account via a lostpass action." [1]

[1] The MITRE Corporation, CVE Common Vulnerabilities and Exposures, <u>CVE-2008-0141</u>.

#### TRN: Example - CVE-2008-0141

#### CVE-2008-0141 → using TRN taxonomy

Cause: Inadequate Entropy Sources (current date/time and user name) Attributes: Function: Mixing Algorithm: Concatenation Used for: Generation (of password) <u>Randomness Requirement</u>: Non-Inferable (time known from password reset time, name known from user register) Consequences: IEX (of password), leading to ATN (Authentication Fault)

# BF: Pseudo-Random Number Bugs (PRN)

 We define Pseudo-Random Number Bugs (PRN) as: : The software generated output does not satisfy all <u>use-specific pseudo-randomness</u> requirements.

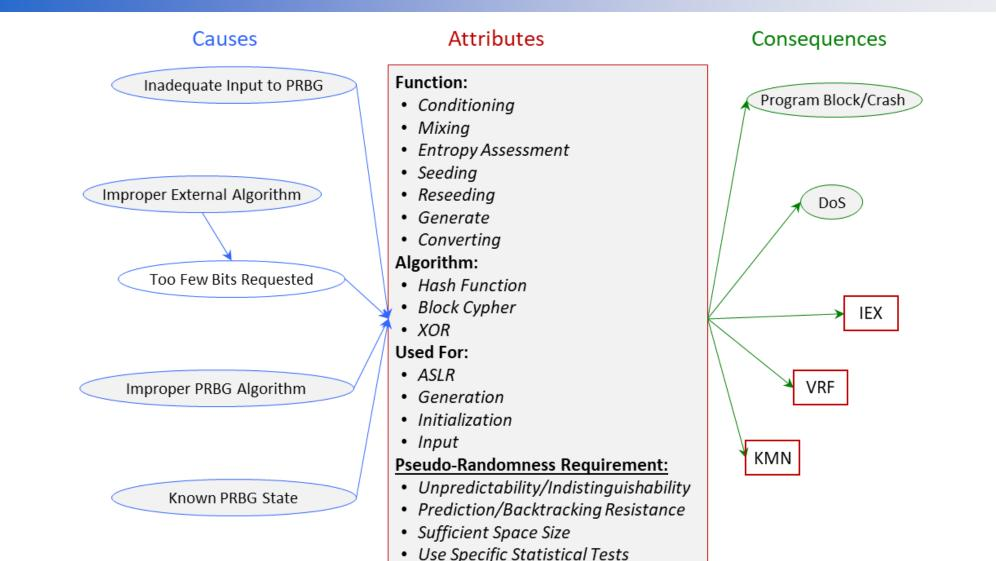
Note that the output sequence is of random bits or numbers from a PRNG.

PRN is related to: TRN, ENC, VRF, KMN, IEX.

Related CWEs, SFPs:

- SFP Primary Cluster: Predictability, which is CWE-905 with members CWE 330 to 344.
- Among them, PRN CWEs: 330, 331, 332, 334, 335, 336, 337, 338, 339, 340, 341, 342, 343.

### **PRN: Causes, Attributes, and Consequences**



#### • Function:

- ✓ Conditioning
- ✓ Mixing
- ✓ Entropy Assessment
- ✓ Seeding
- ✓ Reseeding
- ✓ Generate
- ✓ Converting.

#### • Algorithm:

- ✓ Concatenation
  - the usual mixing of output from IID sources
- ✓ Hash Function
- ✓ Block Cipher
- ✓ XOR.

- Used For (what the output sequence is used for):
  - ✓ ASLR (Address Space Layout Randomization)
  - ✓ Generation
    - of passwords or cryptographic keying material (keys, nonces)
  - $\checkmark$  Initialization
    - of cryptographic primitives (e.g., an initialization vector for cipher block chaining mode of encryption; or a salt for hashing)
  - ✓ Input to Algorithm
    - simulation, statistics, mathematics (e.g., <u>Monte Carlo</u> integration), or general algorithms.

#### • **Pseudo-Randomness Requirement** (this is the failed requirement):

- ✓ Unpredictability/ Indistinguishability
- ✓ Prediction/Backtracking Resistance
- ✓ Sufficient Space Size
- ✓ Use Specific Statistical Tests.

The pseudo-random output sequence should be statistically independent and unbiased. It should pass the use-specific statistical tests for randomness.

- > Unpredictability not possible to predict next generated output from previous output.
- Prediction Resistance not possible to predict future output bits even if past or present state is known. (Prediction resistance is not possible without a live entropy source.)
- Backtracking Resistance not possible to recover (backtrack) past output bits based on knowledge of the state at a given point in time.
- Indistinguishability for a PRNG its output is computationally indistinguishable (i.e., by any probabilistic polynomial time algorithm) from a truly random sequence.
- > Space size the number of elements of the space of possible outputs.

PRNGs used for cryptography/security must satisfy the following requirements:

- ✓ Unpredictability/Indistinguishability
- ✓ Backtracking Resistance
- ✓ Sufficient Space Size.

Prediction Resistance however is not always required – e.g. for PIV cards.

 $\rightarrow$  PRN is a high level class, so sites do not apply.

### PRN: Example 1 – CVE-2001-1141

CVE-2001-1141:

"The Pseudo-Random Number Generator (PRNG) in SSLeay and OpenSSL before 0.9.6b allows attackers to use the output of small PRNG requests to determine the internal state information, which could be used by attackers to predict future pseudo-random numbers." [1]

[1] The MITRE Corporation, CVE-2001-1141, <u>http://cve.mitre.org/cgi-bin/cvename.cgi?name=CVE-2001-1141</u>.

### PRN: Example 1 – CVE-2001-1141

CVE-2001-1141 description using PRN taxonomy:

Cause: Improper PRNG Algorithm (C md\_rand – the secret PRNG state is updated with portion, as small as one byte, of the PRNG's previous output, which is not secret) Attributes: Function: Mixing (back into entropy pool) Algorithm: Hash Function (SHA-1 – used for PRNG output and to update its internal secret state) Used For: Generation (of cryptographic keying material – nonces, cryptographic keys) Pseudo-Randomness Requirements: Sufficient Space Size and Unpredictability (can be predicted from previous value through brute force) Consequences: KMN>Generate with IEX of future keying material and ENC>IEX of sensitive data

### PRN: Example 2 – CVE-2008-4107

**CVE-2008-4107:** "The (1) rand and (2) mt\_rand functions in PHP 5.2.6 do not produce cryptographically strong random numbers, which allows attackers to leverage exposures in products that rely on these functions for security-relevant functionality, as demonstrated by the password-reset functionality in Joomla! 1.5.x and WordPress before 2.6.2, a different vulnerability than CVE-2008-2107, CVE-2008-2108, and CVE-2008-4102." [1]

[1] The MITRE Corporation, CVE-2008-4107, http://cve.mitre.org/cgi-bin/cvename.cgi?name=CVE-2008-4107

### PRN: Example 2 – CVE-2008-4107

CVE-2008-4107 description using PRN taxonomy:

Cause: Improper PRNG Algorithms (not cryptographically strong PHP 5 rand and mt\_rand) Attributes: Function: Generate (pseudo-random numbers) Algorithms: e.g., LCG or LFSR, Mersenne Twister Used For: Generation (of passwords) Pseudo-Randomness Requirements: Unpredictability/ Indistinguishability and Prediction Resistance Consequence: IEX (of password), leading to ATN

### PRN: Example 3 – CVE-2009-3238

**CVE-2009-3238:** "The get\_random\_int function in drivers/char/random.c in the Linux kernel before 2.6.30 produces insufficiently random numbers, which allows attackers to predict the return value, and possibly defeat protection mechanisms based on randomization, via vectors that leverage the function's tendency to "return the same value over and over again for long stretches of time." [1]

[1] The MITRE Corporation, CVE-2009-3238, <u>http://cve.mitre.org/cgi-bin/cvename.cgi?name=CVE-2009-3238</u>

### PRN: Example 3 – CVE-2009-3238

#### CVE-2009-3238 description using TRN and PRN taxonomy:

```
An TRN leads to a PRN.
TRN
     Cause: Improper RNG Algorithm (same area is used for the hash array, allowing to repeatedly start from the same seed)
     Attributes:
          Functions: Mixing (of pid and jiffies), Conditioning
          Algorithms: Concatenation, Hash Function (MD4)
          Used For: Seeding
     Randomness Requirements: Sufficient Entropy
     Consequence: Inadequate Input to PRNG (repeating seed)
PRN
     Cause: Inadequate Input to PRNG (repeating seed)
     Attributes:
          Function: Generate (pseudo-random numbers)
          Used For: ASLR
          Pseudo-Randomness Requirement: Unpredictability
     Consequences: IEX of addresses
```

# PRN: Example 4 – CVE-2017-15361 (ROCA – Return Of the Coppersmith Attack)

CVE-2017-15361:

"The Infineon RSA library 1.02.013 in Infineon Trusted Platform Module (TPM) firmware, such as versions before 000000000000022 - 4.34, before 0000000000062b - 6.43, and before 00000000008521 - 133.33, mishandles RSA key generation, which makes it easier for attackers to defeat various cryptographic protection mechanisms via targeted attacks, aka ROCA. Examples of affected technologies include BitLocker with TPM 1.2, YubiKey 4 (before 4.3.5) PGP key generation, and the Cached User Data encryption feature in Chrome OS." [1]

[1] The MITRE Corporation, CVE-2017-15361, http://cve.mitre.org/cgi-bin/cvename.cgi?name=CVE-2017-15361

# PRN: Example 4 – CVE-2017-15361 (ROCA)

#### CVE-2017-15361 description using KMN, and PRN taxonomy:

A KMN with inner PRN. KMN: **Cause:** Improper Algorithm Step (for generation of primes for RSA keys) leads to inner PRN **Attributes:** Cryptographic Data: Keying Material (keys) Algorithm: RSA (key generation from two primes) Operation: Generate (pair of public and private keys) **Consequences:** Weak Public Key, which leads to IEX of Private Key. Inner PRN: **Cause:** Improper External Algorithm (generation of primes for RSA keys from random numbers and a constant related to keys size) leads to Too Few Bits Requested **Attributes:** Functions: Converting, Seeding (low entropy requested) Used for: Generation (of secret prime numbers) <u>Randomness Requirement</u>: Sufficient Space Size (e.g., one random number is only 37 bits for 512-bit RSA keys) **Consequence:** IEX of generated primes (which format allows keys fingerprinting, factorization with Coppersmith algorithm, and finding random numbers and primes).

### Cryptography Cluster (CRY):

- Key Management Bugs (KMN)
- Encryption Bugs (ENC)
- Verification Bugs (VRF)

# Cryptography

- Broad, complex, and subtle area.
- Incorporates many clearly separate cryptographic processes, such as:
  - ✓ Encryption/ Decryption
  - $\checkmark\,$  Verification of data or source
  - ✓ Key management.
- Each cryptographic process
  - $\rightarrow$  uses particular algorithms
  - (e.g. symmetric/ asymmetric encryption, MAC, digital-signature)
  - $\rightarrow$  to achieve particular security service.
  - (e.g. confidentiality, integrity authentication, identity authentication, origin non-repudiation)

# **Cryptography Bugs**

There are bugs if the software does not properly:

- Transform data into unintelligible form
  - ✓ Some transformations require keys e.g. encryption and decryption
  - ✓ While others do not require keys e.g. secret sharing.
- Verify:
  - ✓ Authenticity data integrity, data source identity, origin for non-repudiation, content of secret sharing
  - ✓ Correctness for uses such as zero-knowledge proofs.
- Manage keys
- Perform other operations.

# **Cryptography Attacks**

Examples of attacks are:

- ✓ Spoofing messages
- ✓ Brute force attack
- ✓ Replaying instructions
- $\checkmark\,$  Timing attack
- ✓ Chosen plaintext attack (CPA)
- ✓ Chosen ciphertext attack (CCA)
- Exploiting use of weak or insecure keys (e.g. factorization of public key to obtain private key).

# **Cryptographic Store or Transfer**

We use cryptographic store or transfer to illustrate the BF Cryptography Bugs (CRY) Classes:

- Encryption Bugs (ENC)
- Verification Bugs (VRF)
- Key Management Bugs (KMN)

<u>Note</u>: These classes may appear in many other situations such as:

- Self-sovereign identities
- Block ciphers
- Threshold cryptography.

We focus on transfer (or store) because it is:

- ✓ Well known a
- ✓ What most people think of when "cryptography" is mentioned.

### **Bugs in Cryptographic Store or Transfer**

We define bugs in cryptographic store or transfer as:

The software does not properly encrypt/decrypt, verify, or manage keys for data to be securely stored or transferred.

# **Bugs in Cryptographic Store or Transfer**

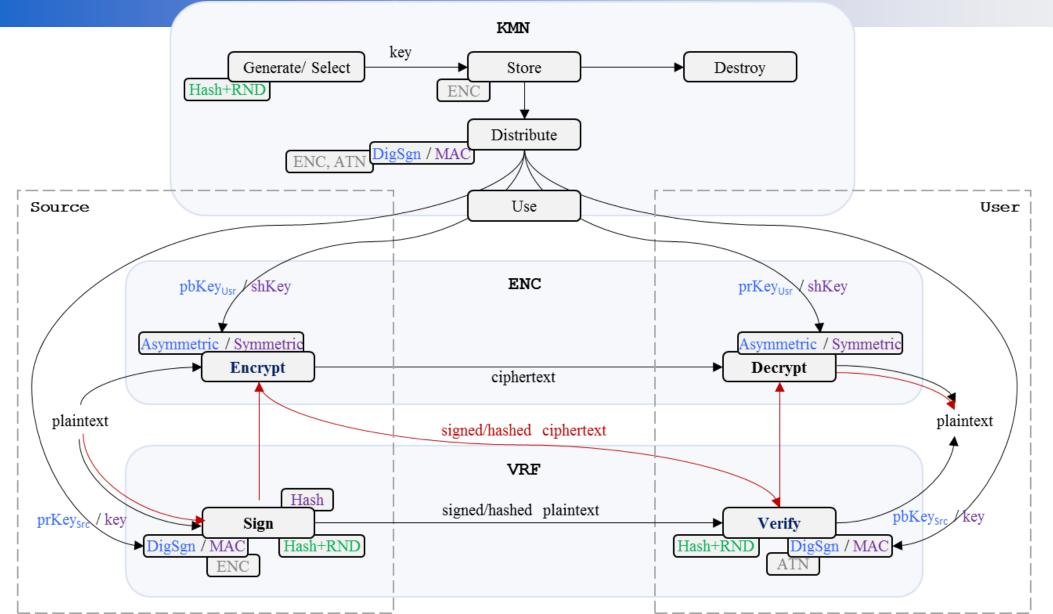
A modern, secure, flexible cryptographic storage or transfer protocol:

- Likely involves subtle interaction between following processes:
  - ✓ Encryption
  - ✓ Verification
  - ✓ Key Management
- May involve multiple stages of:
  - ✓ Agreeing on encryption algorithms
  - ✓ Establishing public and private keys
  - $\checkmark\,$  Creating session keys
  - ✓ Digitally signing texts for verification.

Thus, Encryption may use Key Management, which itself uses Encryption and Verification.

→ Need of a Model of these recursive interactions and where potentially ENC, VRF, KMN, and other BF bugs could happen.

### **BF: Model of Cryptographic Store or Transfer**



131

## BF: CRY Model – Key Management Bugs

- KMN is a class of bugs related to key management.
- Key management comprises:
  - ✓ Key generation
  - ✓ Key selection
  - ✓ Key storage
  - $\checkmark$  Key retrieval and distribution
  - ✓ Determining and signaling when keys should be abandoned or replaced.

A particular protocol may use any or all of these operations.

### BF: CRY Model – Key Management Bugs

- Key Management could be by:
  - ✓ a third party certificate authority (CA) distributes public keys in signed certificates
  - $\checkmark$  the source
  - $\checkmark$  the user

Thus the Key Management area intersects the Source and User areas.

Key Management often uses a recursive round of encryption and decryption, and verification to establish a shared secret key or session key before the actual plaintext is handled.

# **BF: CRY Model – Encryption Bugs**

- ENC is a class of bugs related to encryption.
- Encryption comprises:
  - $\checkmark$  Encryption by the source
  - $\checkmark$  Decryption by the user.
- Encryption/ decryption algorithms may be:
  - ✓ Symmetric uses same key for both
  - ✓ Asymmetric uses pairs of keys: one to encrypt, other to decrypt.

Public key cryptosystems are asymmetric.

The ciphertext may be sent directly to the user, and verification accompanies it separately. The red line is a case where plaintext is signed or hashed and then encrypted.

## **BF: CRY Model – Verification Bugs**

- VRF is a class of bugs related to verification.
- Verification:
  - Takes a key and either the plaintext or the ciphertext signs or hashes it then passes the result to the user.
  - $_{\odot}\,$  User uses the same key or the other member of the key pair to verify source.

#### BF: CRY Model – Keys Usage

• Symmetric encryption – one secretly shared key (shKey) is used:

✓ Source encrypts with shKey

✓ User decrypts with shKey, too.

 Asymmetric encryption – pairs of mathematically related keys are used, source pair: (pbKey<sub>Src</sub>, prKey<sub>Src</sub>), user pair: (pbKey<sub>Usr</sub> and prKey<sub>Usr</sub>):

✓ Source:

encrypts with pbKey<sub>Usr</sub>

 $\circ$  signs with prKey<sub>Src</sub>

✓ User:

decrypts with prKey<sub>Usr</sub>

 $\circ$  verifies with pbKey<sub>Src</sub>.

# **BF: Encryption Bugs (ENC)**

- We define Encryption Bugs (ENC) as:
  - The software does not properly transform sensitive data (plaintext) into unintelligible form (ciphertext) using cryptographic algorithm and key(s).
- We define also the Decryption Bugs as:

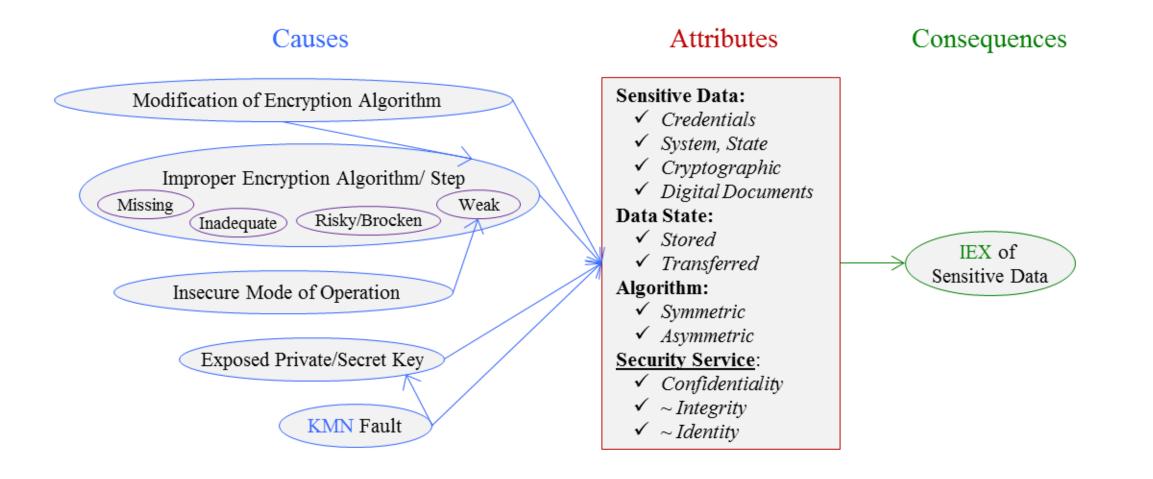
The software does not properly transform ciphertext into plaintext using cryptographic algorithm and key(s).

Note that "transform" is for confidentiality. ENC is related to KMN, TRN, PRN, and IEX.

Related CWEs, SFPs and ST:

- ✓ CWEs: 256, 257, 261, 311-318, 325, 326, 327, 329, 780.
- SFP clusters: SPF 17.1 Broken Cryptography and SFP 17.2 Weak Cryptography under Primary Cluster: Cryptography.

#### **ENC: Causes, Attributes, and Consequences**



### **ENC:** Attributes

- Sensitive Data This is secret (confidential) data.
  - ✓ Credentials: Password, Token, Smart Card, Digital Certificate, Biometrics (fingerprint, hand configuration, retina, iris, voice.)
  - ✓ System Data: Configurations, Logs, Web usage, etc.
  - ✓ State Data
  - ✓ Cryptographic Data: hashes, keys, and other keying material
  - ✓ Digital Documents.
- Data State This reflects if data is in rest or use, or if data is in transit.
  - Stored: data in rest or use from files (e.g. ini, temp, configuration, log server, debug, cleanup, email attachment, login buffer, executable, backup, core dump, access control list, private data index), directories (Web root, FTP root, CVS repository), registry, cookies, source code & comments, GUI, environmental variables.
  - ✓ Transferred: data in transit between processes or over a network.

### **ENC:** Attributes

- Algorithm the key encryption scheme used to securely store/transfer sensitive data.
  - ✓ Symmetric (secret) key algorithms (e.g. Serpent, Blowfish) use one shared key.
  - ✓ Asymmetric (public) key algorithms (e.g. Diffie-Hellman, RSA) use two keys (public, private).
- **Security Service(s)** that was failed by the encryption process
  - ✓ Confidentiality the main security service provided by encryption.
  - $\checkmark$  ~Integrity, ~Identity Authentication in some specific modes of encryption.

 $\rightarrow$  ENC is a high level class, so sites do not apply.

### ENC: Example 1 – CVE-2002-1946

#### CVE-2002-1946 → using ENC taxonomy

Cause: Weak Encryption Algorithm (one-to-one mapping) Attributes: Sensitive Data: Credentials (passwords) Data State: Stored (in registry) Algorithm: Symmetric (that allows obtaining shared key and decryption) Security Service: Confidentiality Consequence: IEX of Sensitive Data (credentials)

**CVE-2002-1946:** "Videsh Sanchar Nigam Limited (VSNL) Integrated Dialer Software 1.2.000, when the "Save Password" option is used, stores the password with a weak encryption scheme (one-to-one mapping) in a registry key, which allows local users to obtain and decrypt the password." [1] The MITRE Corporation, CVE Common Vulnerabilities and Exposures, <u>CVE-2002-1946</u>.

### ENC: Example 2 – CVE-2002-1697

#### CVE-2002-1697 → using ENC taxonomy

**Causes:** Insecure Mode of Operation (ECB) leads to Weak Encryption Algorithm (for same shared key produces same ciphertext from same plaintext)

#### Attributes:

Sensitive Data: Any (Credentials, Cryptographic, ...)

Data State: Transferred (over network)

Algorithm: Symmetric (that allows identifying patterns and data recovery)

Security Service: Confidentiality

**Consequence:** IEX of Sensitive Data

**CVE-2002-1697:** "Electronic Code Book (ECB) mode in VTun 2.0 through 2.5 uses a weak encryption algorithm that produces the same ciphertext from the same plaintext blocks, which could allow remote attackers to gain sensitive information." [1]

[1] The MITRE Corporation, CVE-2002-1697, http://cve.mitre.org/cgi-bin/cvename.cgi?name=CVE-2002-1697.

# **BF: Verification Bugs (VRF)**

#### • Our Definition:

The software does not properly sign data, check and prove source, or assure data is not altered.

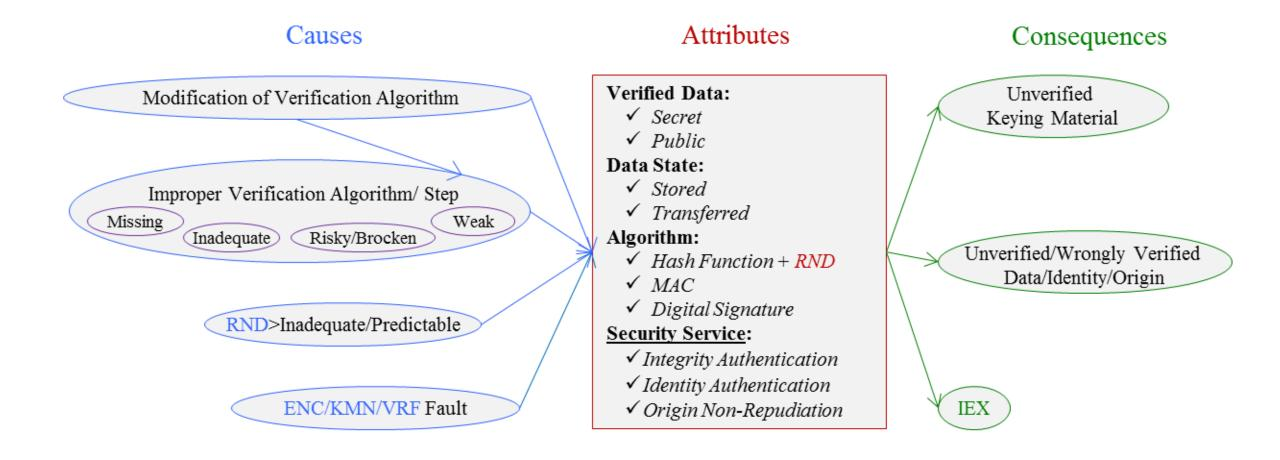
Note that "check" is for identity authentication, "prove" is for origin (signer) non-repudiation, and "not altered" is for integrity authentication.

VRF is related to KMN, TRN, PRN, ENC, ATN, IEX.

Related CWEs, SFPs and ST:

- ✓ CWEs: 295, 296, 347.
- ✓ SFP cluster: SFP 17.2 Weak Cryptography under Primary Cluster: Cryptography.

#### VRF: Causes, Attributes, and Consequences



#### **VRF:** Attributes

- Verified Data This is the data that needs verification. It may be confidential or public.
  - Secret (confidential) Data: cryptographic hashes, secret keys, or keying material.
  - Public Data: signed contract, documents, or public keys.
- **Data State –** This reflects if data is in rest or use, or if data is in transit.
- Algorithm Hash Function + RND, Message Authentication Code (MAC), Digital Signature.
  - Hash functions are used for integrity authentication. They use RND.
  - MAC are symmetric key algorithms (one secret key per source/user), used for integrity authentication, identity authentication. It needs authentication code generation, source signs data, user gets tag for key and data, and verifies data by tag and key.
  - Digital Signature is an asymmetric key algorithm (two keys), used for integrity and identity authentication, and origin (signer) non-repudiation. It needs key generation, signature generation, and signature verification.

MAC and Digital Signature use KMN and recursively VRF.

# **VRF:** Attributes

- **Security Service** This is the security service the verification process failed.
  - Data Integrity Authentication for data and keys
  - Identity Authentication for source authentication
  - Origin (Signer) Non-Repudiation for source authentication.

 $\rightarrow$  VRF is a high level class, so sites do not apply.

# VRF: Example 1 – CVE-2001-1585

CVE-2001-1585: "SSH protocol 2 (aka SSH-2) public key authentication in the development snapshot of OpenSSH 2.3.1, available from 2001-01-18 through 2001-02-08, does not perform a challenge-response step to ensure that the client has the proper private key, which allows remote attackers to bypass authentication as other users by supplying a public key from that user's authorized\_keys file." [1]

[1] The MITRE Corporation, CVE Common Vulnerabilities and Exposures, <u>CVE-2001-1585</u>.

# VRF: Example 1 – CVE-2001-1585

CVE-2001-1585 description using VRF taxonomy:

CVE 2001-1585 → VRF

Cause Missing Verification Step (challenge-response) in public key authentication

Attributes:

Verified Data: Any (Secret/ Public)

Data State: Transferred (over network)

Algorithm: Digital Signature (not using such allows private key not to be verified by public key)

Security Service: Identity Authentication

Consequence: IEX

# VRF: Example 2 – CVE-CVE-2015-2141

**CVE-2015-2141:** "The InvertibleRWFunction::CalculateInverse function in rw.cpp in libcrypt++ 5.6.2 does not properly blind private key operations for the Rabin-Williams digital signature algorithm, which allows remote attackers to obtain private keys via a timing attack. ." [1]

[1] The MITRE Corporation, CVE-2141, <u>http://www.cve.mitre.org/cgi-bin/cvename.cgi?name=2015-2141</u>

# VRF: Example 2 – CVE-CVE-2015-2141

### CVE-2015-2141 description using VRF taxonomy:

### CVE 2015-2141 → VRF

Cause: Modification of Verification Algorithm by adding a step (blinding)

### Attributes:

Verified Data: Any (Secret/ Public)

Data State: Transferred (over network)

Algorithm: Digital Signature (Rabin-Williams) (that allows obtaining the private key in cases of incorrect unblinding) Security Service: Identity Authentication

**Consequence: IEX** 

# BF: Key Management Bugs (KMN)

• Our Definition:

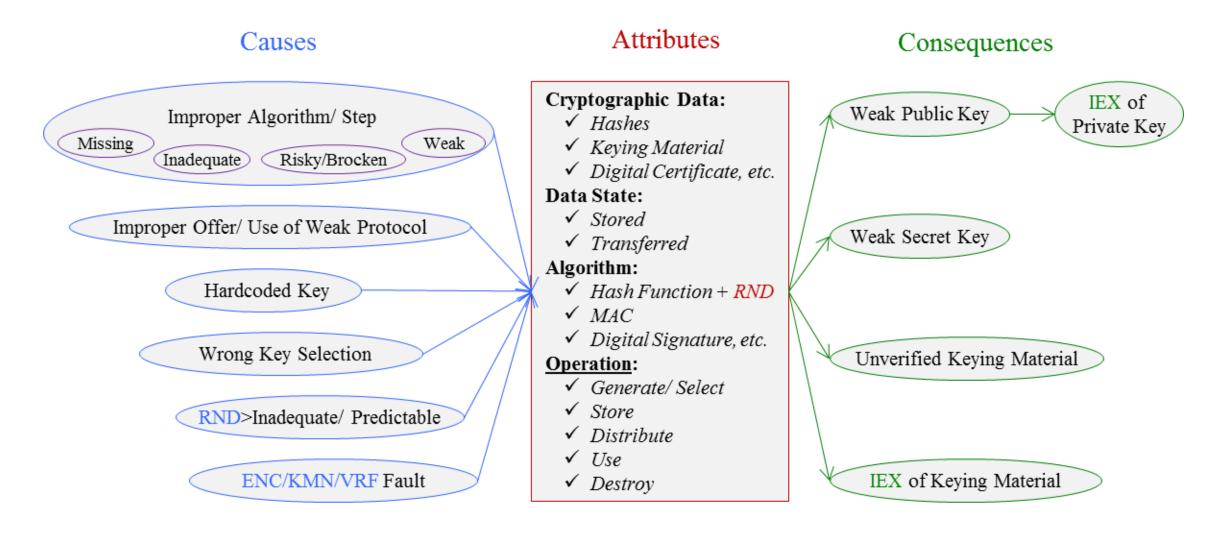
The software does not properly generate, store, distribute, use, or destroy cryptographic keys and other keying material.

KMN is related to ENC, TRN, PRN, VRF, IEX.

Related CWEs, SFPs and ST:

- ✓ CWEs: 321, 322, 323, 324.
- ✓ SFP clusters: SFP 17.2 Weak Cryptography under Primary Cluster: Cryptography and SFP 4.13 Digital Certificate under Primary Cluster: Authentication .

# **KMN: Causes, Attributes, and Consequences**



# **KMN: Causes, Attributes, and Consequences**

- Cryptographic Data Hashes, Keying Material, Digital Certificate.
- Data State This reflects if data is in rest or use, or if data is in transit.
- **Algorithm** Hash Function + RND, MAC, Digital Signature.
- **<u>Operation</u>** This is the failed operation: Generate uses RND.
  - Store includes update and recover
  - Distribute includes key establishment, transport, agreement, wrapping, encapsulation, derivation, confirmation, shared secret creation; uses ENC and KMN (reclusively)
  - Use
  - Destroy.
- $\rightarrow$  KMN is a high level class, so sites do not apply.

# BF: KMN Example (FREAK) – CVE-2015-0204, CVE-2015-1637, CVE-2015-1067

FREAK – Factoring attack on RSA-ExportKeys

CVE-2015-0204: "The ssl3\_get\_key\_exchange function in s3\_clnt.c in OpenSSL before 0.9.8zd, 1.0.0 before 1.0.0p, and 1.0.1 before 1.0.1k allows remote SSL servers to conduct RSA-to-EXPORT\_RSA downgrade attacks and facilitate brute-force decryption by offering a weak ephemeral RSA key in a noncompliant role, related to the "FREAK" issue. NOTE: the scope of this CVE is only client code based on OpenSSL, not EXPORT\_RSA issues associated with servers or other TLS implementations." [1]

CVE-2015-1637: "Schannel (aka Secure Channel) in Microsoft Windows Server 2003 SP2, Windows Vista SP2, Windows Server 2008 SP2 and R2 SP1, Windows 7 SP1, Windows 8, Windows 8.1, Windows Server 2012 Gold and R2, and Windows RT Gold and 8.1 does not properly restrict TLS state transitions, which makes it easier for remote attackers to conduct cipher-downgrade attacks to EXPORT\_RSA ciphers via crafted TLS traffic, related to the "FREAK" issue, a different vulnerability than CVE-2015-0204 and CVE-2015-1067." [2]

CVE-2015-1067: "Secure Transport in Apple iOS before 8.2, Apple OS X through 10.10.2, and Apple TV before 7.1 does not properly restrict TLS state transitions, which makes it easier for remote attackers to conduct cipher-downgrade attacks to EXPORT\_RSA ciphers via crafted TLS traffic, related to the "FREAK" issue, a different vulnerability than CVE-2015-0204 and CVE-2015-1637." [3]

The MITRE Corporation, CVE--2015-0204, <u>https://cve.mitre.org/cgi-bin/cvename.cgi?name=cve-2015-0204</u>
 The MITRE Corporation, CVE--2015-1637, <u>https://cve.mitre.org/cgi-bin/cvename.cgi?name=CVE-2015-1637</u>, <u>https://cve.mitre.org/cgi-bin/cvename.cgi?name=CVE-2015-1637</u>, <u>stps://cve.mitre.org/cgi-bin/cvename.cgi?name=CVE-2015-1637</u>, <u>https://cve.mitre.org/cgi-bin/cvename.cgi?name=CVE-2015-1637</u>, <u>stps://cve.mitre.org/cgi-bin/cvename.cgi?name=CVE-2015-1637</u>, <u>stps://cve.mitre.org/cgi-bin/cvename.cgi?name=CVE-2015-1637</u>, <u>stps://cve.mitre.org/cgi-bin/cvename.cgi?name=CVE-2015-1637</u>, <u>stps://cve.mitre.org/cgi-bin/cvename.cgi?name=CVE-2015-1637</u>, <u>stps://cve.mitre.org/cgi-bin/cvename.cgi?name=CVE-2015-1637</u>, <u>stps://cve.mitre.org/cgi-bin/cvename.cgi?name=CVE-2015-1067</u>, <u>stps://cve.mitre.org/cgi-bin/cvename.cgi?name=CV</u>

# **BF: KMN Example (FREAK)**

FREAK description using VRF taxonomy: An inner <u>KMN</u> leads to an inner <u>ENC</u>, which leads to an outer <u>ENC</u>.

#### Inner KMN:

**Cause:** Improper Offer of Weak Protocol (Export RSA – offered from MITM-tricked server and accepted by client) **Attributes:** 

Cryptographic Data: Keying Material (pair of private and public keys)

Data State: Transferred (over network)

Algorithm: Export RSA (512-bits key generation based on prime numbers,

such that private key can be obtained from public key through factorization)

**Operation:** Generate

Consequence: IEX Keying Material (private key)

#### Inner ENC:

Causes: KMN Fault leads to Exposed Private Key

Attributes:

Sensitive Data: Cryptographic (Pre-Master Secret)

Data State: Transferred (over network)

Algorithm: Asymmetric (RSA) (that allows decryption of Pre-Master Secret using exposed private key

and computation of Master Secret)

Security Service: Confidentiality

**Consequence:** IEX of Sensitive Data (Master Secret)

# **BF: KMN Example (FREAK)**

Inner KMN and inner ENC only set up the secret key. Outer ENC is the actual general data transfer.

#### **Outer ENC:**

Causes: KMN Fault leads to Exposed Secret Key (Master Secret) Attributes: Sensitive Data: Credentials (passwords, credit cards) Data State: Transferred (over network) Algorithm: Symmetric (key is known) Security Service: Confidentiality Consequence: IEX of Sensitive Data (credentials)

# **BF: KMN Example (FREAK)**

Interestingly in this example the consequence from the first bug (inner KMN) causes the second bug (inner ENC), whose consequences cause the third bug (outer ENC).

### Inner KMN is:

- A server bug sending a weak key (that the client did not ask for) intended for KMN use by client (encrypting Pre-Master Secret).
- And also a client bug as the client accepted the offer of using the insecure method, and therefore the server proceeded. The client could have refused that offer.

### Inner ENC is:

A client bug – using that weak key to encrypt the Pre-Master Secret, and then transmitting that weakly
encrypted Pre-Master Secret over a network that is not secure.

# **BF: KMN Example (FREAK) – Source Code**

Client			
#ifndef OPENSSL_NO_RSA			
if (alg_k & SSL_kRSA) {		if (alg_k & SSL_kRSA) {	
		if (!SSL_C_IS_EXPORT(s->s3->tmp.new_cipher)) {	
		al=SSL_AD_UNEXPECTED_MESSA	AGE;
		<pre>SSLerr(SSL_F_SSL3_GET_SERVER_C SSAGE);</pre>	CERTIFICATE,SSL_R_UNEXPECTED_ME
		goto f err;	
		}	
if ((rsa=RSA new()) == NULL) {		if ((rsa=RSA new()) == NULL) {	
SSLerr(SSL F SSL3 GET KEY EXCHANGE,ERR R MALLOC		SSLerr(SSL F SSL3 GET KEY EXCHANGE,ERR R MALLOC FAILURE);	
FAILURE);			
Server case SSL3 ST SW KEY EXCH B:	Case	SSL3 ST SW KEY EXCH B:	If client ciphersuit is non-export then returned by server RSA keys should be also non-expo
alg $k = s -> s3 -> tmp.new cipher-$	<pre>alg_k = s-&gt;s3-&gt;tmp.new_cipher-</pre>		Therefore, handshake that offers export RSA key (512 bits, which is weak) should be abandoned by client.
<pre>&gt;algorithm mkey;</pre>	<pre>&gt;algorithm mkey;</pre>		
if ((s->options & SSL OP EPHEMERAL RSA)			
#ifndef OPENSSL NO KRB5			
&& !(alg k & SSL kKRB5)			The buggy code includes a handshake that
#endif )			enables accepting a 512-bit RSA key.
s->s3->tmp.use rsa tmp=1;			
else			The fix is adding code that checks whether
s->s3->tmp.use rsa tmp=0;	s->s3->tmp.use rsa tmp=0;		client ciphersuit is non-export and for
if (s->s3->tmp.use rsa tmp	if (		abandoning the handshake if this is the case.
· · · · · · · · · · · · · · · · · · ·	Ň		

## **Access Control Cluster (ACC):**

- Identity Proofing (IDP)
- Authentication Bugs (ATN)
- Authorization Bugs (ATZ)

<<still under development>>

## **Memory Cluster(ACC)**

- Memory Allocation Bugs (MAL)
- Memory Use Bugs (MUS) Buffer Overflow (BOF) → refined

<<still under development>>

### **Buffer Overflow (BOF)**

# **BF: Buffer Overflow (BOF)**

• Our Definition:

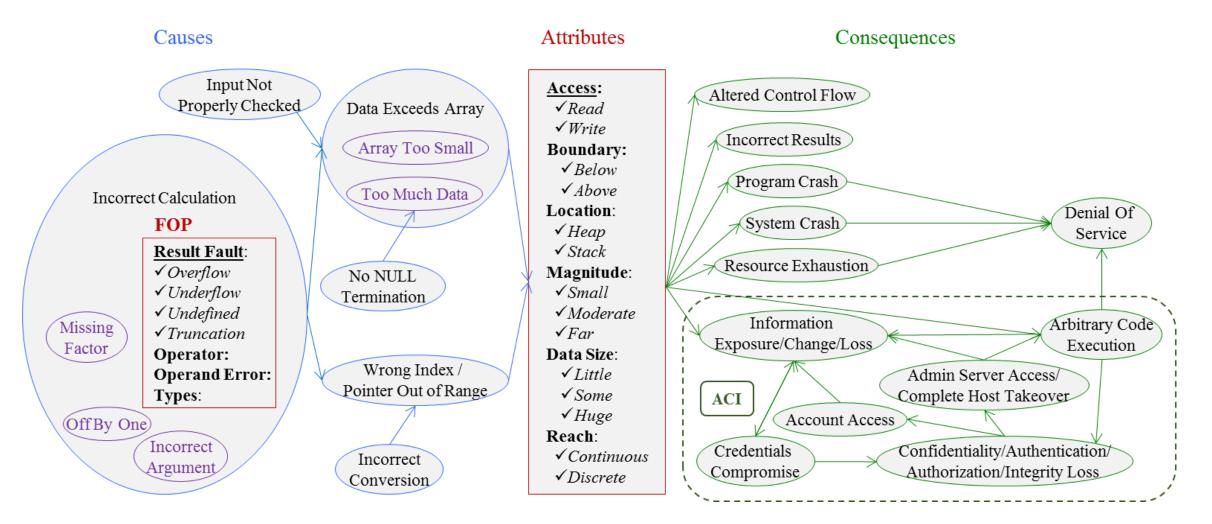
The software accesses through an array a memory location that is outside the boundaries of that array.

This definition is clearer than CWE-119: Improper Restriction of Operations within the Bounds of a Memory Buffer: "The software performs operations on a memory buffer, but it can read from or write to a memory location that is outside of the intended boundary of the buffer."

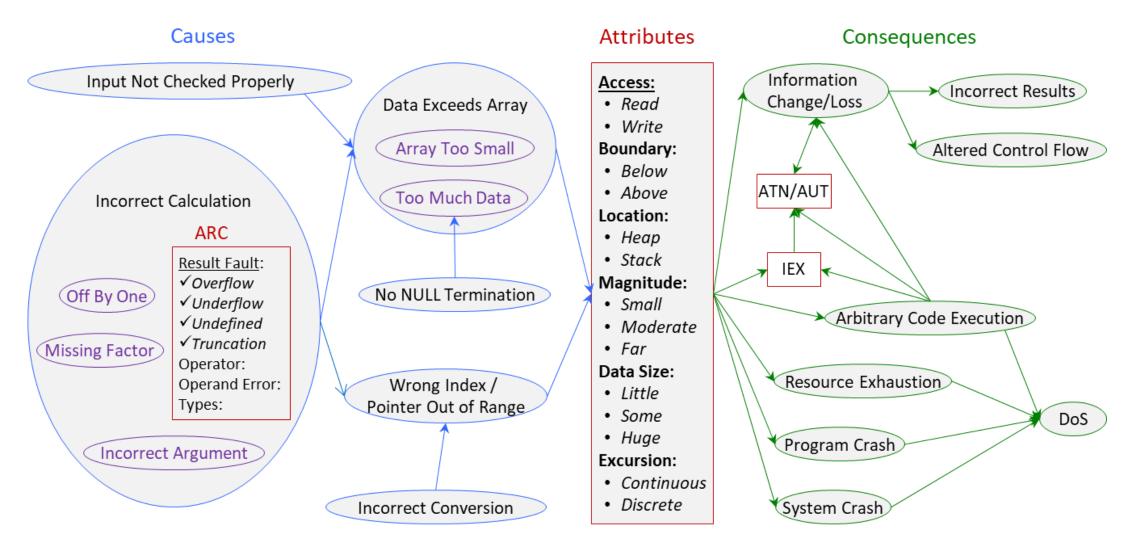
- $\checkmark$  clarifies that access is through the same buffer to which the intended boundary pertains.
- ✓ accurately, precisely, and concisely describes violation of memory safety.

Related CWEs, SFP and ST CWEs are <u>119</u>, <u>120</u>, <u>121</u>, <u>122</u>, <u>123</u>, <u>124</u>, <u>125</u>, <u>126</u>, <u>127</u>, <u>786</u>, <u>787</u>, <u>788</u>, <u>805</u>, <u>806</u>, <u>823</u>. SFP cluster is SFP8 Faulty Buffer Access under Primary Cluster: Memory Access. ST is the <u>Buffer Overflow Semantic Template</u>.

# <<OLD>>BOF: Causes, Attributes, and Consequences



## **BOF: Causes, Attributes, and Consequences**



## **Injection (INJ)**

 $\rightarrow$  refined

# **BF: Injection (INJ)**

• Our Definition:

Due to input with language-specific special elements, the software assembles a command string that is parsed into an invalid construct.

In other words, the command string is interpreted to have unintended commands, elements or other structures.

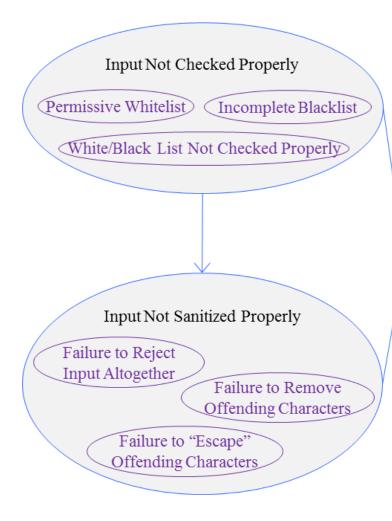
INJ is related to: ATN, ...

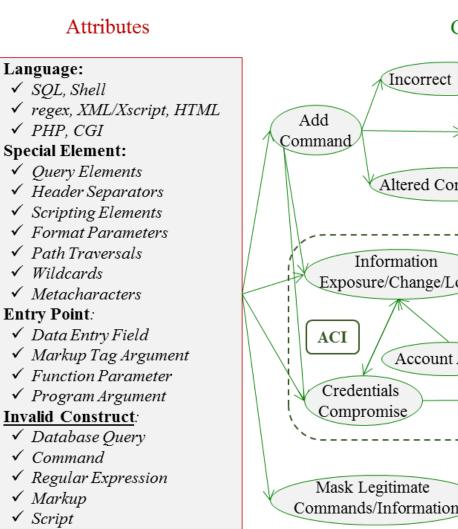
Related CWEs, SFPs and ST:

- ✓ CWEs related to INJ are <u>74</u>, <u>75</u>, <u>77</u>, <u>78</u>, <u>80</u>, <u>85</u>, <u>87</u>, <u>88</u>, <u>89</u>, <u>90</u>, <u>93,94</u>, <u>243</u>, <u>564</u>, <u>619</u>, <u>643</u>, <u>652</u>.
- ✓ Related SFPs are SFP24 and SFP27 under Primary Cluster: Tainted Input, and SFP17 under Primary Cluster: Path Resolution.
- ✓ The corresponding ST is the <u>Injection Semantic Template</u>.

# <<OLD>>INJ: Causes, Attributes, and Consequences

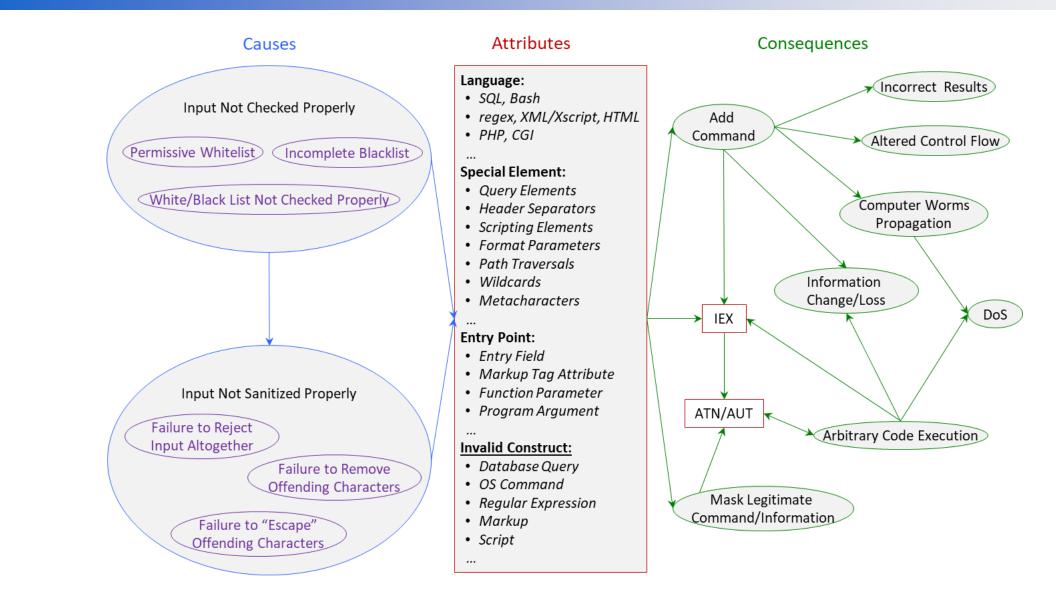
#### Causes





### Consequences Incorrect Results Denial Of Computer Worms Propagation Service Altered Control Flow Information Arbitrary Code Exposure/Change/Loss Execution Admin Server Access/ Complete Host Takeover Account Access Confidentiality/Authentication/ Authorization/Integrity Loss

# **INJ: Causes, Attributes, and Consequences**



168

### **Control of Interaction Frequency (CIF)**

 $\rightarrow$  refined

# **BF: Control of Interaction Frequency (CIF)**

• Our Definition:

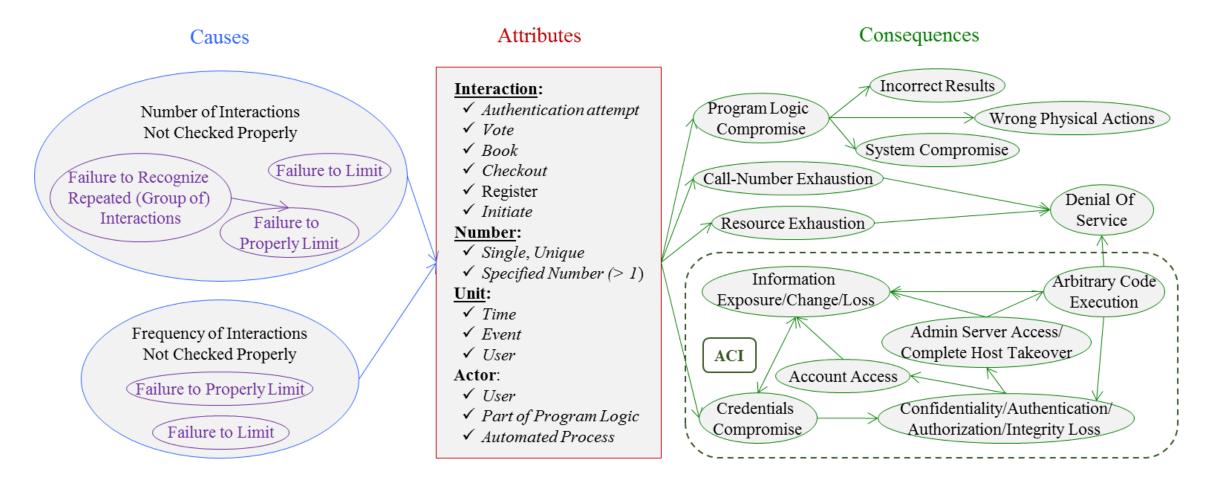
The software does not properly limit the number of repeating interactions per specified unit.

E.g. failed logins per day, one vote per voter per election (more for certain races!), maximum number of books checked out at once, etc. Interactions in software could be per event or per user.

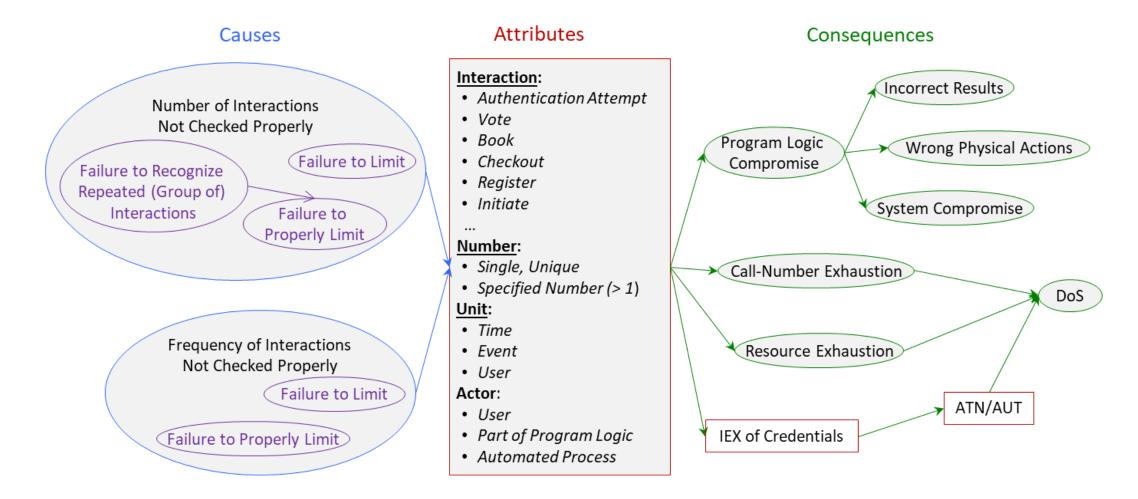
This class shows that we must acknowledge outside or local "policies".

- Related CWEs, SFPs and ST:
  - ✓ CWEs related to CIF are <u>799</u>, <u>307</u>, <u>837</u>.
  - ✓ The related SFP cluster is SFP34 Unrestricted Authentication under the Primary Cluster: Authentication.

# <<OLD>>CIF: Causes, Attributes, and Consequences



# **CIF: Causes, Attributes, and Consequences**



### 4. Benefits of Using BF

# **Benefits of Using BF**

BF provides a superior, unified approach that allows us to:

- Precisely and unambiguously express software bugs or vulnerabilities.
- Explain clearly applicability and utility of different software quality or assurance techniques or approaches.
- More formally reason about assurance techniques or mitigation approaches that may work for a fault with certain attributes (but not for the same fault with other attributes).

# **Benefits of Using BF**

With BF practitioners and researchers can more accurately, precisely and clearly:


- Describe problems in software.
- Clearly document the classes of bugs that a tool does and does not report.
- Explain what vulnerabilities the proposed techniques prevent.
- Those concerned with software quality, reliability of programs and digital systems, or cybersecurity
   will be able to make more rapid progress by more clearly labeling the results of errors in software.
- Those responsible for designing, operating and maintaining computer complexes
   can communicate with more exactness about threats, attacks, patches and exposures.

## **BF: Future Work**

- One of our next steps is to explain more vulnerabilities using the developed BF classes.
- Another step is to develop more and more BF classes.

→ Our goal is for BF to become the software developers' and testers' "Best Friend."

### Questions



https://samate.nist.gov/BF/