# Solutions for managing cyanobacterial blooms

A scientific summary for policy makers





United Nations Educational, Scientific and Cultural Organization



Intergovernmental Oceanographic Commission



This report was prepared by the SCOR-IOC Scientific Steering Committee of the Global Ecology and Oceanography of Harmful Algal Blooms research programme GlobalHAB, with contributions from colleagues.

GlobalHAB (since 2014) is an international programme that aims to improve understanding and prediction of HABs in aquatic ecosystems, and management and mitigation of their impacts, and is sponsored by the Scientific Committee on Oceanic Research (SCOR) and the Intergovernmental Oceanographic Commission (IOC) of UNESCO.

Authors: M.A. Burford (Griffith University), C.J. Gobler (Stony Brook University), D.P. Hamilton (Griffith University), P.M. Visser (University of Amsterdam), M. Lurling (Wageningen University), G.A. Codd (University of Dundee).

For bibliographic purposes this document should be cited as: M.A. Burford et al. 2019. Solutions for managing cyanobacterial blooms: A scientific summary for policy makers. IOC/UNESCO, Paris (IOC/INF-1382).

This summary was prepared by academics from various universities and regions. This summary of solutions is published as a brief information with the understanding that the GlobalHAB sponsors, and contributing authors are supplying information but are not attempting to render engineering or other professional services. If such services are required, the assistance of appropriate professionals should be sought. Furthermore, the sponsors, and the authors do not endorse any products or commercial services mentioned in the text. The designations employed and the presentation of the material in this publication do not imply the expression of any opinion whatsoever on the part of the Secretariats of SCOR and IOC.

Design by Liveworm Studio, Queensland College of Art, Griffith University.

Published by IOC/UNESCO 2019

## Contents

Cyanobacteria responsible for harmful algal blooms					
Dominant species					
CyanoHABs across the globe					
Challenges for water management					
Solutions for mitigating blooms					
Physical approaches	7				
Chemical approaches	10				
Biological approaches	12				
Summary of within-lake management options					
References	15				

## Cyanobacteria (= blue-green algae) responsible for harmful algal blooms

Algae grow wherever there is water; in oceans, freshwater lakes, rivers, streams and pools. They underpin aquatic food webs, providing nutrition for animals in the system, and along with microbes, are responsible for cycling energy and nutrients throughout the environment. Problems arise when algae bloom, which is often the result of excess nutrients. These nutrients may come from a range of sources, including rainfall and associated runoff from fertilizer application and land erosion, as well as discharge from sewage and other high-nutrient sources.

One of the key groups of algae that can bloom in freshwaters, marine and brackish waters is cyanobacteria (also known as blue-green algae). Cyanobacteria are technically not algae, as they are a more ancient lifeform, but they share characteristics in common with algae, including needing sunlight for photosynthesis. They are particularly prolific in calm waterbodies, such as lakes, ponds, weirs and reservoirs, or slow flowing rivers. Cyanobacteria can proliferate in these environments because longer water residence times allow many of them to grow and form blooms. They can also float on the water surface more readily than other algal groups. One of the major problems with cyanobacterial blooms, or cyanoHABs, is that some species can be toxic. Their toxins (cyanotoxins) can have diverse health effects on people and animals, ranging from mild to serious, and impacts on whole ecosystems. Water intended for human and animal consumption generally needs to be treated to remove toxins before drinking, significantly adding to the cost of supply. In many countries, testing methods for cyanotoxins are not available and people may inadvertently be exposed to these health hazards.

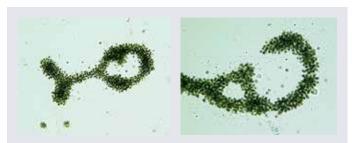
Even when blooms are not toxic, their use of oxygen at night (= respiration), and bloom decay can result in low-oxygen conditions which kill fish and other animals. They can cause earthy/musty or bad odours via excretory products and decomposing blooms, e.g. rotten egg smells, and can wash up on shores and affect recreational use. They can also cause severe skin irritation for swimmers.

There is a wide range of within pond/lake system management and mitigation products, methods and tools available for controlling cyanoHABs blooms. However, it is often difficult to determine which products and approaches may be most effective for a particular waterbody. This provides an overview of the products and and physical, chemical and biological solutions available for control of cyanoHABs, and some detail on their benefits and relative costs. It also points to other publications with more detailed information.

## **Dominant species**

## Commonly occurring cyanoHABs

We have highlighted some of the most dominant cyanoHAB genera causing blooms globally which are associated with toxins. The dominant toxic genera of concern that occur around the world are:



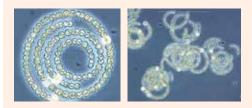
Microcystis Photo: Glenn McGregor

*Microcystis* is one of the most common bloom-forming genera, occurring on every continent, except Antarctica. It often grows in colonies of spherical cells linked by polysaccharides, is highly buoyant, and may often form distinct surface scums. It can produce the potent toxins, microcystins and anatoxin-A toxins, although not all blooms are toxic. Globally, microcystins are perhaps the most prevalent cyanotoxins in water bodies and are the only cyanotoxins for which the World Health Organisation has set drinking and recreational water guideline values for health protection.



#### Raphidiopsis (=Cylindrospermopsis) Photo: Glenn McGregor

Raphidiopsis is a commonly occurring genus originally believed to prefer warmer temperatures, but is increasingly being identified in temperate regions of the world. It forms filaments and is capable of using atmospheric nitrogen (= nitrogen fixation) for nutrition when dissolved nitrogen (nitrate, ammonium) levels are low. It produces cylindrospermopsin toxins in some countries, e.g. Australia, while in South America it produces saxitoxins. In many other countries, e.g. USA the genus is typically not toxic.



**Dolichospermum** (previously Anabaena) Photo: Michele Burford

Dolichospermum is a filamentous genus of cyanoHABs capable of nitrogen fixation. It occurs around the world. It can produce a range of toxins, including microcystins, anatoxins, saxitoxins, and cylindrospermopsins.



Planktothrix Photo: Nordicmicroalgae.org

The filamentous genus *Planktothrix* can dominate in temperate areas globally, and is reported less frequently in the tropics and subtropics. It produces microcystin toxins.



Aphanizomenon Photo: Alchetron.com

This filamentous genus shares many attributes with the other most common bloom-forming cyanobacteria. It is capable of producing microcystins, anatoxins, saxitoxins and cylindrospermopsins, and is found across the globe.


## CyanoHABs across the globe

Blooms of cyanoHABs occur throughout the world, predominantly in freshwater lakes, ponds and reservoirs, but also in brackish water and marine systems. Several high-profile cyanobacterial blooms have had major impacts environmentally, socially and economically. These include Lake Taihu in China, Lake Erie in North America and the Baltic Sea.

A large bloom of the toxic *Microcystis* in Lake Taihu in Jiangsu Province, China in 2007 affected the water supplies of 2 million people around the lake, and had major economic costs. The bloom prompted management responses, including reducing catchment nutrient loads, planting aquatic plants, booms to skim the surface and stop the bloom from entering drinking water treatment intakes, and the harvesting of biomass (see photo), which was used for other applications, e.g. as a fertilizer.



Photo: Michele Burford Harvesting *Microcystis* using dissolved air flotation water treatment technology.





Source: blog.nationalgeographic.org

The Great Lakes in North America are an important water resource containing approximately 18% of the world's available freshwater. In 2011, there was a recordsetting bloom of toxic *Microcystis* in Lake Erie which extended 5,000 km<sup>2</sup>, infiltration of microcystins into the water supply of the City of Toledo, Ohio. It left more than a half million people without drinking water for a short time in 2014.



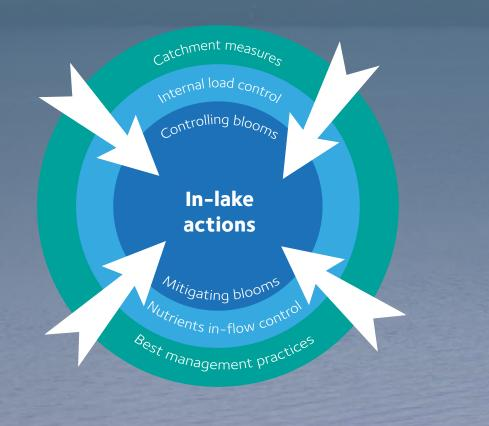
Source: earth.esa.int

Each summer, the Baltic Sea has major blooms of toxic cyanobacteria, *Nodularia* and *Aphanizomenon*, ranging in area up to 200,000 km<sup>2</sup>. Bloom intensity and duration have increased over the years due to human-induced eutrophication and climate change, and these blooms are having major environmental, social and economic impacts.

# Challenges for water management

Managing cyanoHAB toxins has three key elements – monitoring, mitigation and prediction. Mitigation is likely to be most effective in the long term if nutrients are managed in catchments to reduce nutrient runoff into waterways. However, it is a longterm strategy requiring long-term investment.

Methods that are commonly used to reduce nutrient loads include: upgrading sewage treatment plants; more effective management of stormwater; controlling erosion on hillslopes, gullies and river channels; reducing excess fertilizer in agriculture; utilizing retention ponds and wetlands to intercept and assimilate nutrient loads. Nutrient reduction has repeatedly been proven to be the most effective approach for the sustained control of CyanoHABs but it may take decades to be effective. In addition to these proactive measures, the serious and immediate human and animal health threats posed by cyanobacterial blooms make it desirable to have reactive options for quickly responding to cyanoHABs with inlake mitigation strategies. Given the wide array of methods and products available it is often difficult to determine which methods are most likely to be effective. This document seeks to provide information on the pros and cons and appropriateness of available approaches for types of water bodies and blooms.



# Within system methods for mitigating blooms

### Physical approaches

#### Screens/barriers

Oil screens, booms or curtains may be used to concentrate cyanoHABs that float on the surface, and subsequently remove them, or deflect them away from water intake points.

The effectiveness of these barriers for removing cyanoHABs is difficult to quantify but they have been used to provide some level of protection for water supply intakes, e.g. in Lake Taihu, China during several *Microcystis* sp. blooms.

#### Ultrasonics

High power ultrasound will destroy any organism in its power beam. It comes with relatively high energy costs. High frequency ultrasound can rupture the buoyancy regulating capacity of cyanobacteria, but has very limited penetration through the water column.

There is no evidence that low power, low frequency ultrasound works.



Photo: Rijkswaterstaat



Photo: Miquel Lurling

#### **Surface Mixers/Fountains**

The aim of surface mixers or fountains is to mix surface waters so that buoyant cyanobacteria cannot accumulate at the surface and form blooms.

The effectiveness of these systems varies depending on the severity of the bloom and the rate of mixing. These systems generally require high energy inputs to ensure that blooms do not form. In some areas such mixing will cause accumulation in areas immediately outside the mixing zones. They may also create aerosols containing toxins.



Fountain and warning for cyanobloom "avoid contact with water" August 7th 2018, Eindhoven, NL (Photos: M. Lurling)

#### Oxygenation

Aeration/oxygenation is used to increase oxygen levels in deep waters. There is a range of options such as air-lift pumps which lift low-oxygen bottom waters to the surface, or injection systems with linear or circular diffusers. Oxygenation can also be achieved by injecting oxygen into bottom waters directly.

The aim is, amongst other things, to increase oxygen levels in bottom waters to reduce the release of bottom-sediment nutrients, particularly phosphate, which can stimulate algal blooms. This system is only appropriate in deeper, stratified water bodies where there is a colder layer of water that is separated from the surface waters. The method can be quite expensive in terms of infrastructure and running costs, and studies show mixed results.



#### **Dredging or excavation**

In many water bodies, particularly those that are shallow and/or have large accumulations of muddy sediments, the largest source of nutrients to the water body can be from the sediments. Hence, dredging can remove sediments containing nutrients which stimulate cyanoHABs, as well as seed stocks of cyanoHABs that may ultimately cause blooms in the water. Excavation can also be effective if a water body is drained first. These methods are relatively expensive and time consuming, may temporarily impair water quality by disturbing bottom sediments, and are generally not suitable for large systems. There is also the challenge of sediment disposal and treatment.

#### Withdrawal of bottom waters

This method involves release or gravity feed of bottom waters from a lake or reservoir to remove low-oxygen, nutrient-rich waters. These waters are released downstream. The principle of the method is that it limits the nutrients available for cyanoHAB growth. As with the other physical methods, it works principally in systems where the bottom waters are cooler than the surface waters, and oxygen concentrations are low in the bottom waters. It is a relatively inexpensive approach but requires elevation for gravity feed to remove bottom waters. One disadvantage of the method is that the low-oxygen waters and high nutrients released downstream can have negative effects on fish and other aquatic life.

#### **Artificial deep mixing**

There are a range of artificial circulation approaches such as surface mixers that may be designed to deepen the surface mixed layer and prevent surface accumulations, or mixing to transfer surface blooms into bottom waters where conditions are unsuitable for growth, or alternatively mix the whole water column. The success of this method is highly dependent on the type of cyanobacteria present. It works well for species that form surface scums, e.g. Microcystis. In the case of this species, surface scums are broken up by the increased circulation. Artificial circulation can be effective for smaller waterbodies. or where only a portion of large lakes needs to be mixed. Set-up costs are lower than for some other approaches but there are significant energy costs.

### Chemical approaches

#### Hydrogen peroxide

A popular chemical for controlling cyanoHABs is hydrogen peroxide. When administered at the correct dose and distributed homogeneously, this chemical can preferentially kill or inhibit cyanoHABs without affecting other algae, aquatic animals and plants. The advantage of this chemical is that it quickly converts to water and hydrogen so has no lingering effects. The amount of chemical needed for each cyanobacterial species and in each waterway varies, so it requires trials to optimise dosages.

In cases where more resistant cyanoHABs such as *Microcystis* are prevalent, hydrogen peroxide may not be capable of fully removing cyanoHABs without harming zooplankton.

In lakes with a high abundance of eukaryotic algae, the breakdown of hydrogen peroxide may be so fast, that it will not remain long enough in the water to effectively kill cyanobacteria. Furthermore, the use of hydrogen peroxide in water bodies larger than a few hundred hectares is likely impractical and not cost effective. Hydrogen peroxide may, however, be helpful within drinking water plants for combating cyanoHABs and/or their toxins.

#### **Copper sulfate**

Historically, copper sulfate was a popular method for controlling cyanobacteria in reservoirs and lakes. However, as knowledge of the toxicity effects of copper on foodwebs increases, and concern grows about its persistence in sediment, many authorities globally are banning or discouraging its use. Photo: Andy Bruere



#### **Geochemical compounds**

Alum is aluminium sulphate which forms flocks in the water column. This traps cyanobacteria and adsorbs phosphate from the water and also in sediments, removing one of the key nutrients that allows algae to grow to bloom proportions. The commercial product Phoslock<sup>™</sup> is a type of phosphate-binding clay that forms a stable mineral with phosphate, making it no longer available for cyanobacteria. These products tend to be most useful in systems where the phosphorus loads are internal (i.e. from bottom sediments) rather than external (e.g. from runoff) and can be reapplied once the product's binding capacity has been exhausted. Photo: Andy Bruere



#### Sediment capping

Sediment capping can provide either an active or passive physical barrier between the existing bottom sediments and the overlying water column. Phoslock<sup>™</sup>, for instance, acts a as an active barrier of which a layer of only a few millimetres is sufficient. In contrast, sand capping is passive so will probably need a much thicker layer. A capping layer is designed to reduce nutrient releases from the sediment to the water column. Like dredging, capping is time consuming and expensive.

## **Biological approaches**

#### **Biological treatments**

A range of bacterial, fungal and yeast products is under consideration as potential agents to control cyanoHABs, although their effectiveness requires verification. Some reviews suggest that there is little evidence of the effectiveness of these products. In accordance with a central tenant of microbial ecology, everything is everywhere and the environment selects, meaning





that the microbes introduced via such products are likely already present within water bodies and the likelihood of those microbes proliferating and/or discouraging the growth of cyanoHABs will be a function of environmental conditions, not the introduction of the said microbes.

#### **Plant extracts**

The most commonly studied plant products that can potentially control cyanoHABs are barley and rice straw, with loosened, rotted straw being more effective than compact, fresh straw. There is some evidence that the polyphenol extracts released from straw,



Rice straw used for controlling cyanoHABs. Photo: Michele Burford

under the effect of sunlight, can produce hydrogen peroxide which can differentially suppress cyanoHABs, compared with eukaryotic algae. There is also some evidence to suggest that the straw supports the growth of fungi that secrete anti-microbial compounds that are active against cyanoHABs. Whilst there have been cases of suppression of all algal species, not just cyanoHABs, with barely straw, success has been mixed. However, the method is relatively inexpensive and straightforward. It is most practical for use in small waterbodies.

A range of other plant products have been tested, but studies are limited and much more work needs to be done before these may be applicable and cost effective at larger scales.

#### **Biomanipulation of food web**

Fish introduction or removal can be used as a short-term method used to reduce nutrient concentrations, but do not replace the need for catchment or watershed nutrient reduction strategies. Removal of bottom-feeding, herbivorous fish can reduce resuspension of particles from the bottom and the associated nutrients. However, this may only be useful for shallow lakes and ponds where sediment derived nutrients are the largest source of nutrients to the system and where fish populations are very dense. Once these fish are removed, submerged aquatic plants can be established which can help reduce nutrient concentrations. Additionally, removal of fish species that feed on zooplankton can, in turn, increase zooplankton density and hence their grazing of primary producers, including cyanoHABs. However, this is not always effective because some zooplankton species will actively avoid eating cyanoHABs as they can be difficult to handle or digest, or in some cases they avoid cyanotoxins that may be produced.

Alternatively, some fish may consume the cyanoHAB predators. Overall, although fish removal may be a useful short term strategy, it is often not possible to achieve a stable, effective system in the longer term. Other factors of importance are insufficient fish removal or recovery of fish species that graze on zooplankton.

Another method of potential cyanoHAB control involves the addition of filter-feeding fish which graze directly on algae and cyanobacteria. This method is suggested for highly productive lakes, e.g. subtropics and tropics, where zooplankton grazing is ineffective, in reducing bloom populations. Its success has been varied, however, possibly because the extra fish also produce a substantial nutrient load. Introduction of filterfeeding mussels is another strategy to increase the grazing pressure on cyanobacteria.

#### **Aquatic plants**

Aquatic plants compete with cyanoHABs for nutrients and may shade the water body, and thus can play a useful role in controlling cyanoHABs. However, unless waterbodies are shallow, their effectiveness may be limited, as they typically grow only as deep as the light penetrates. Alternatively, some rooted plants with surface dwelling propagules are not dependent upon in-lake light penetration although their growth is still restricted to shallower water bodies. Additionally, growth of some exotic species can be counterproductive, choking waterbodies and creating low-oxygen conditions which can cause nutrient release from sediments, and kills fish and other aquatic life. Promoting aquatic plant growth, via translocation or introduction of shoots and propagules, is most likely to be effective when coupled with other cyanoHAB control methods.

#### Floating islands and wetlands

In some cases, plants can be placed on floating islands of various sizes. The plants on the island continually removes nutrients while the island concurrently shades the water column. Wire cages may be used to contain these floating masses. The plant biomass on the island can be left to continually grow or may be harvested over time. There can be considerable time spent maintaining these structures.

Wetlands can provide a means to remove nutrients before they are accessible to cyanoHABs. However, this requires availability of additional land and ongoing maintenance to optimize nutrient removal.

#### **Turbid**

Clear

Water clarity



Concept of hysteresis where a clear shallow lake with weeds (macrophytes) is initially resilient to additional nutrient loading, but can rapidly transition into an algal-dominated system that requires additional measures to reduce nutrients and restore the clear-water state.

Inflow and sediment nutrient reductions, dredging, P-inactivation

**Nutrient Loading** 

Туре	Action	Target(s)	Cost	Scientific evidence	Difficulty
Physical	Ultrasonics	CyanoHABs	High (for high power ultrasound) Medium (for low power ultrasound)	For high power units, cyanobacterial cells are disrupted but there is limited penetration through water. For low power units, there is no scientific evidence of benefit.	High power units cannot
	Booms & curtains	Buoyant cyanoHABs	Low	High power units kill everything.	Only effective when bloo easily broken up by wind,
	Surface mixers	Buoyant cyanoHABs, mixing generally	Moderate to high	Can be effective but understanding of the physical, chemical and biological conditions of the lake is needed.	Methodology relatively st zone as a hazardous area Operation may produce r
	Fountains	Buoyant cyanoHABs, mixing generally	Medium to high	Limited evidence of any benefit.	Fountains waste a great of surface waters. Maintenan noise and odours from hy
	Oxygenation (including nanobubbles)	Dissolved oxygen (bottom waters) and nutrients	High	Can be effective but understanding of the physical, chemical and biological conditions of the lake is needed.	May require on-site oxygo over destratification in the because bottom waters a
	Dredging	Sediment nutrient stores	High	Can be effective but understanding of the physical, chemical and biological conditions of the lake is needed.	Very expensive. Disposing during operation is a com
	Destratification	Dissolved oxygen (bottom waters), nutrients and cyanoHABs	High	Considerable scientific evidence supporting benefits for some species, e.g. <i>Microcystis</i> . Likely not effective for <i>Raphidiopsis</i> (= <i>Cylindrospermopsis</i> )	Requires careful design to mixing the water column aerators required. Detaile noise but likely to be redu
	Withdrawal of bottom waters	Dissolved oxygen, nutrients (bottom waters)	Low to medium	Can be an effective management tool.	Relies on having the capa nutrients may have negat
	Light exclusion technology	CyanoHABs	Medium to high	Limited evidence of benefit.	Not suitable for large wat Shadecovers and other flo enhancing sediment nutr
	Flow manipulation	CyanoHABs	Low	Considerable evidence of benefit in river systems	Relies on having the capa
Chemical	Hydrogen peroxide	CyanoHABs	Moderate	Considerable scientific evidence for effectiveness targeting cyanobacteria but dose must be optimized.	Likely to involve boat inje from use of hydrogen per
	Geochemical compounds (e.g., alum, Phoslock™, Aqual-P, etc.)	Phosphorus (water column and sediments)	Moderate to high	Considerable literature showing benefits if dosage and background conditions are appropriate.	Methods and targets (i.e., highly effective under app (e.g., chemical could rem
	Sediment capping	Internal (sediment) nutrients	High	Evidence of benefit, depending on the system characteristics and application rates.	Involves capping bottom into the water column. Re examine longevity of trea
	Plant extracts	CyanoHABs	Low	Demonstrated effectiveness in small systems were sufficient plant material, e.g. barley straw, can be added.	Some evidence that deca effectiveness in controllir
Biological	Biological treatments, e.g. bacterial seeding	Algae	Low	Very limited.	Introduced organisms ma Continual reseeding may
	Biomanipulation of food web	Bioavailable nutrients	High	Evidence of the benefits is mixed. Seems to be system specific.	Food web controls are no
	Aquatic plants	Nutrients (nitrogen and phosphorus)	High	Floating and submerged plants are used. Evidence of benefit in shallow systems.	Costly, use by birds (for fl nutrients. Large number o

ot give sufficient penetration in field settings.

boms are dense and very buoyant. As surface scums are and, timing can be difficult.

straightforward but could require designation of the mixing ea. Ongoing investment in energy for mixer or fountain. e noise and odours from hydrogen sulfide.

t deal of energy relative to their intended effects of mixing nance of fountains can be an issue. Operation may produce hydrogen sulfide.

ygen production or storage tank. Has a potential advantage that it should not be associated with odour production s are oxygenated.

ng of spoil is often a major issue. Resuspended sediment ommon problem which can lead to ongoing algal problems.

to optimise air flows, bubble sizes and energy efficiency in nn. Ongoing investment in power supply and maintaining iled engineering design essential. Operation may produce educed compared with fountains or mixing.

pacity to withdraw bottom waters. Low oxygen and gative impacts downstream.

vaterbodies. Floating plants may require maintenance. floating devices can have unexpected consequences on utrient production.

pacity to manipulate flow.

njection of hydrogen peroxide. Controllable safety hazard peroxide.

e., water column and/or sediment phosphorus pool). Can be appropriate conditions and doses. Small risk of legacy effects emain in bottom sediments).

m sediments to prevent them from releasing nutrients back Requires consideration of sediment deposition rates to eatment.

caying barley straw can promote toxic cyanoHABs, but its lling blooms is not guaranteed.

may not necessarily outcompete resident populations. ay be needed.

notoriously difficult such as manipulating zooplankton or fish.

r floating platforms) could increase faecal contamination and r of plants needed to have impact.

## References

Ashley KI 1985. Hypolimnetic aeration: practical design and application. *Water Research* 19: 735–740.

Atkins RI, Rose T, Brown RS, Robb M 2001. The Microcystis cyanoHABs bloom ir the Swan River – February 2000. Water Science & Technology 43: 107-114.

Beutel, M.W., Horne, A.J. 1999. A review of the effects of hypolimnetic oxygenation on lake and reservoir water quality. *Lake and Reservoir Management* 15(4), 285-297.

Bormans M, Maršálek B, Jančula D 2016. Controlling internal phosphorus loading in lakes by physical methods to reduce cyanobacterial blooms: a review. *Aquatic Ecology* 50:407–422.

Bryant LD, Gantzer PA, Little JC 2011. Increased sediment oxygen uptake caused by oxygenation-induced hypolimnetic mixing. *Water Research* 45: 3692-3703.

Burford, M.A., Beardall, J., Willis, A., Orr, P.T., Magalhaes, V.F., Rangel, L.M., Azevedo, S.M.F.O.E., Neilan, B.A. 2016. Understanding the winning strategies used by the bloom forming cyanobacterium Cylindrospermopsis raciborskii. *Harmful Algae* 54, 44-53.

Burgraaf H 2008. Virginia lake – the fight against blue-green algae. *The New Zealand Water and Wastewater Association Journal* March 2008: 42-47.

Burns CW, Schallenberg M, Verburg P 2014. Potential use of classical biomanipulation to improve water quality in New Zealand lakes: a re-evaluation. *New Zealand Journal of Marine and Freshwater Research* 48: 127–138.

Cao X, Song C, Li Q, Zhou Y 2007. Dredging effects on P status and phytoplankton density and composition during winter and spring in Lake Taihu, China. *Hydrobiologia* 581: 287.

Carey CC, Ibelings BW, Hoffmann EP, Hamilton DP, Brookes JD 2012. Ecophysiological adaptations that favour freshwater cyanoHABs in a changing climate. *Water Research* 46: 1394–1407.

Cires, S., Ballot, A. 2016. A review of the phylogeny, ecology and toxin production of the bloom-forming Aphanizomenon spp. And related species within the Nostocales (cyanobacteria). *Harmful Algae* 54, 21-43.

Dai Y, Jia C, Liang W, Hu S, Wu Z 2012. Effects of the submerged macrophyte Ceratophyllum demersum L. on restoration of a eutrophic waterbody and its optimal coverage. *Ecological Engineering* 40: 113-116.

Douglas GB, Hamilton DP, Robb MS, Pan G, Spears BM, Lürling M 2016. Guiding principles for the development and application of solid-phase phosphorus adsorbents for freshwater ecosystems. *Aquatic Ecology* 50: 385-405.

Drábková M, Admiraal W, Maršálek B 2007. Combined exposure to hydrogen peroxide and light selective effects on cyanoHABs, green algae, and diatoms. *Environmental Science & Technology* 41: 309–314.

Dukes T. 2016. Environmental regulators to remove Jordan Lake SolarBees. www.wral.com/environmental-regulators-to-end-solarbees-pilotproject/15684958/. Access 6 July 2018.

Gantzer PA, Bryant LD, Little JC 2009. Effect of hypolimnetic oxygenation on oxygen depletion rates in two water-supply reservoirs. *Water Research* 43: 1700-1710.

Gensemer RW, Playle RC 2010. The bioavailability and toxicity of aluminum in aquatic environments. *Critical Reviews in Environmental Science and Technology* 29: 315-450.

Gerling AB, Browne RG, Gantzer PA, Mobley MH, Little JC, Carey CC 2014. First report of the successful operation of a sidestream supersaturation hypolimnetic oxygenation system in a eutrophic, shallow reservoir. *Water Research* 67, 129-143.

Hamilton DP, Dada A. 2016. Lake management: A restoration perspective. In: *Advances in New Zealand Freshwater Science*. Jellyman PG, Davie TLA, Pearson CP, Harding JS (Eds). New Zealand Freshwater Sciences Society and New Zealand Hydrological Society Publishers, pp. 531-552. Hamilton DP, Wood SA, Dietrich DR, Puddick J 2014. Costs of harmful blooms of freshwater cyanoHABs. In: *CyanoHABs. An Economic Perspective*. Sharma NK, Rai AK, Stal LJ (Eds), John Wiley & Sons, Ltd, pp. 245-256.

Hamilton, D. P., McBride, C. G., & Jones, H. F. 2015. Assessing the effects of alum dosing of two inflows to Lake Rotorua against external nutrient load reductions: Model simulations for 2001-2012. *Environmental Research Institute Report* 49, University of Waikato, Hamilton.

Hamilton DP, Collier KJ, Howard-Williams C 2016a. Lake restoration in New Zealand. *Ecological Management & Restoration* 17: 191-199.

Hamilton DP, Salmaso N, Paerl HW 2016b. Mitigating harmful cyanoHABsl blooms: strategies for control of nitrogen and phosphorus loads. *Aquatic Ecology* 50: 351-366.

Hamilton D, Collier K, Quinn J, Howard-Williams C (Eds) 2018. *Lake Restoration Handbook: A New Zealand Perspective*. Springer, New York, USA, 604 pp.

Harke, M.J., Steffen, M.M., Gobler, C.J., Otten, T.G., Wilhelm, S.W., Wood, S.A., Paerl, H.W. 2016. A review of the global ecology, genomics, and biogeography of the toxic cyanobacterium Microcystis spp. *Harmful Algae* 54, 4-20.

Herrmann H, Nolde J, Berger S, Heise S 2016. Aquatic ecotoxicity of lanthanum – A review and an attempt to derive water and sediment quality criteria. *Ecotoxicology and Environmental Safety* 124: 213–238.

Hickey CW, Gibbs MM 2009. Lake sediment phosphorus release management—decision support and risk assessment framework. *Journal of Marine and Freshwater Research* 43: 819–856.

Huser BJ, Egemose S, Harper H, Hupfer M, Jensen H, Pilgrim KM, Reitzel K, Rydin E, Futter M 2016. Longevity and effectiveness of aluminum addition to reduce sediment phosphorus release and restore lake water quality. *Water Research* 97: 122-132.

Jeppesen E, Søndergaard M, Jensen JP, Havens KE, Anneville O, Carvalho L, Coveney MF, Deneke R, Dokulil MT, Foy BOB. 2005. Lake responses to reduced nutrient loading – an analysis of contemporary long-term data from 35 case studies. *Freshwater Biology* 50: 1747–1771.

Jeppesen E, Søndergaard M, Liu Z eds (2017) Lake restoration and management in a climate change perspective. *Water* (special issue) 9(2).

Kurmayer, R., Deng, L., Entfeller, E. 2016. Role of toxic and bioactive secondary metabolites in colonization and bloom formation by filamentous cyanobacteria Planktothrix. *Harmful Algae* 54, 69-86.

Li Y, Tang C, Wang C, Anim DO, Yu Z, Acharya K 2013. Improved Yangtze River diversions: Are they helping to solve algal bloom problems in Lake Taihu, China? Ecological Engineering 51: 104–116.

Lürling M, Tolman Y (2014a) Beating the blues: Is there any music in fighting cyanoHABs with ultrasound? Water Research 66: 361-373.

Lürling M, Tolman Y (2014b). Effects of commercially available ultrasound on the zooplankton grazer Daphnia and consequent water greening in laboratory experiments. *Water* 6: 3247-3263.

Lurling M, Meng D, Faassen EJ (2014c). Effects of hydrogen peroxide and ultrasound on biomass reduction and toxin release in the cyanobacterium, Microcystis aeruginosa. *Toxins* 6: 3260-3280.

Lürling M, Waajen G, de Senerpont Domis LN (2016) Evaluation of several endof-pipe measures proposed to control cyanobacteria. *Aquat Ecol.* 50:499–519

Ma H, Cui F, Liu Z, Zhao Z 2012. Pre-treating algae laden raw water by silver carp during Microcystis dominated and non-Microcystis-dominated periods. *Water Science & Technology* 65: 1448-1453.

Mackay EB, Maberly SC, Pan G, Reitzel K, Bruere A, Corker N, Douglas G, Egemose S, Hamilton D, Hatton-Ellis T, Huser B, Li W, Meis S, Moss B, Lürling M, Phillips G, Yasseri S, Spears BM. 2014. Geoengineering in lakes: Welcome attraction or fatal distraction? *Inland Waters* 4: 349-356.

McQueen-Walton J, Shaw W 2017. Evaluation of potential engineering options for reduction of nitrogen inputs to Lake Rotorua. Wildlands Contract Report No. 4181 to Bay of Plenty Regional Council. Rotorua.

Matthijs HCP, Visser PM, Reeze B, Meeuse J, Slot PC, Wijn G, Talens R, Huisman J (2012) Selective suppression of harmful cyanobacteria in an entire lake with hydrogen peroxide. *Water Res* 46:1460–1472

Mehner T, Padisak J, Kasprzak P, Koschel R, Krienitz L 2008. A test of food web hypotheses by exploring time series of fish, zooplankton and phytoplankton in an oligo-mesotrophic lake. *Limnologica* 38: 179–188.

Moss B. 2018. The philosophy of restoration: a need for ambition. In: Hamilton D, Collier K, Quinn J, Howard-Williams C (Eds), *Lake Restoration Handbook: A New Zealand Perspective*. Springer, New York, USA, 604 pp.

Moss B, Kosten S, Meerhoff M, Battarbee RW, Jeppesen E, Mazzeo N, Havens K, Lacerot G, Liu Z, De Meester L, Paerl H, Scheffer M 2011. Allied attack: climate change and eutrophication. *Inland Waters* 1: 101–105.

Nürnberg, G.K. 2007. Lake responses to long-term hypolimnetic withdrawal treatments. *Lake and Reservoir Management* 23(4), 388-409.

O'Brien KR, Burford MA, Brookes JD. 2009. Effects of light history on primary productivity in a *Cylindrospermopsis raciborskii-dominated reservoir*. *Freshwater Biology*, 54, 272-282.

Oosterhout F, Lürling M 2011. Effects of the novel 'Flock & Lock' lake restoration technique on *Daphnia* in Lake Rauwbraken (The Netherlands). *Journal of Plankton Research* 33: 255-263.

Pavlineri N, Skoulikidis NT, Tsihrintzis VA 2017. Constructed floating wetlands: A review of research, design, operation and management aspects, and data meta-analysis. *Chemical Engineering Journal* 308: 1120–1132.

Pearson LK, Hendy CH, Hamilton DP 2016. Dynamics of silicon in lakes of the Taupo Volcanic Zone, New Zealand, and implications for diatom growth. *Inland Waters* 6(2): 185-198.

Peterson SA 1982. Lake restoration by sediment removal. *Journal of the American Water Resources Association* 18: 423-436.

Quilliam RS, van Niekerk MA, Chadwick DR, Cross P, Hanley N, Jones DL, Willby AJA, Oliver. DM 2015. Can macrophyte harvesting from eutrophic water close the loop on nutrient loss from agricultural land? Journal of *Environmental Management* 152: 210–217.

Sharpley A, Jarvie HP, Buda A, May L, Spears B, Kleinman P 2013. Phosphorus legacy: Overcoming the effects of past practices to mitigate future water quality impairment. *Journal of Environmental Quality* 42: 1308-1326.

Singleton, V., Little, J.C. 2006. Designing hypolimnetic aeration and oxygenation systems - a review. *Environ. Sci. Technol.* 40, 7512-7520.

Smith VH, Wood SA, McBride CG, Atalah J, Hamilton DP, Abell J (2016) Phosphorus and nitrogen loading restraints are essential for successful eutrophication control of Lake Rotorua, New Zealand. *Inland Waters* 6: 273-283.

Society for Ecological Restoration (2004) SER international primer on ecological restoration. https://www.ctahr.hawaii.edu/LittonC/PDFs/682\_SERPrimer.pdf. Accessed 7 July 2018.

Søndergaard M, Bjerring R, Jeppesen E 2013. Persistent internal phosphorus loading during summer in shallow eutrophic lakes. *Hydrobiologia* 710: 95–107.

Spears BM, Maberly SC, Pan G, Mackay E, Bruere A, Corker N, Douglas G, Egemose S, Hamilton D, Hatton-Ellis T, Huser B, Li W, Meis S, Moss B, Lürling M, Phillips G, Yasseri S, Reitzel K 2014. Geo-engineering in lakes: A crisis of confidence? *Environmental Science & Technology* 48: 9977–9979.

Spears BM, Andrews C, Banin L, Carvalho L et al. 2018. Assessment of sediment phosphorus capping to control nutrient concentrations in English lakes. Project SC120064/R9. Environment Agency, Bristol, UK.

Tammeorg, O., Möls, T., Niemistö, J., Holmroos, H., Horppila, J. 2017. The actual role of oxygen deficit in the linkage of the water quality and benthic

phosphorus release: Potential implications for lake restoration. Science of the Total Environment 599–600, 732–738.

Tempero GW 2015. Ecological Monitoring of Artifiical Destratification Effects on Lake Rotoehu: 2014-2015. ERI Report No. 57. Environmental Research Institute, University of Waikato, Hamilton.

Theis TL 1979. Physical and Chemical Treatment of Lake Sediments. In: *Lake Restoration Proceedings of a National Conference* August 22-24, 1978. 237 pp.

Triest L, Stiers I, Van Onsem S (2016) Biomanipulation as a nature based solution to reduce cyanobacterial blooms. *Aquat Ecol.* 50:461–483.

Williamson CE, Overholt EP, Pilla RM et al. 2015. Ecological consequences of long-term browning in lakes. *Scientific Reports* 5: 18666.

Vincent, W. F. (2009). Effects of Climate Change on Lakes. In: *Encyclopedia of Inland Waters* (ed. G.E. Likens), Elsevier, Oxford, vol. 3, pp. 55–60.

Visser PM, Ibelings BW, Bormans M, Huisman J (2016). Artificial mixing to control cyanobacterial blooms: a review. *Aquatic Ecology* 50: 423-441.

Xiaochuang, L., Dreher, T.W., Li, R. 2016. An overview of the diversity, occurrence, genetics and toxin production of the bloom-forming *Dolichospermum (Anabaena)* species. *Harmful Algae* 54, 54-68.

Zebek E. 2014. Response of cyanobacteria to the fountain-basedwater aeration system in Jeziorak Mały urban lake. *Limnological Reviews* 14, 51-60.

Zhong, J, You B, Fan C, Bao L, Zhan L, Ding S. 2008. Influence of sediment dredging on chemical forms and release of phosphorus. *Pedosphere* 18: 34–44.

Zhang H, Lyu T, Bi L, Tempero G, Hamilton DP, Pan G (2018) Combating hypoxia/anoxia at sediment-water interfaces: A preliminary study of oxygen nanobubble modified clay materials. *Science of The Total Environment* 637: 550-560.

Zou H, Pan G, Chen H, Yuan X (2006) Removal of cyanoHABsl blooms in Taihu Lake using local soils. II. Effective removal of *Microcystis aeruginosa* using local soils and sediments modified by chitosan. *Environmental Pollution* 141: 201–205.

## Contacts

#### Intergovernmental Oceanographic Commission (IOC)

United Nations Educational, Scientific and Cultural Organization 7 Place de Fontenoy, 75352 Paris Cedex 07 France Tel: +45 23 26 02 46 Email: hab.ioc@unesco.org *hab.ioc-unesco.org* or *ioc.unesco.org* 

# Scientific Committee on Oceanic Research (SCOR)

College of Earth, Ocean, and Environment Robinson Hall University of Delaware Newark, DE 19716, USA Tel: +1-302-831-7011 Fax: +1-302-831-7012 Email: secretariat@scor-int.org *www.scor-int.org* 

IOC-SCOR GlobalHAB Research Programme www.globalhab.info



United Nations Educational, Scientific and Cultural Organization



Intergovernmental Oceanographic Commission





